



Cable 101	3
Connectivity 101	6
Hardware 101	8
Pigtailed Cassettes	9
Quick Connect	10
Local Area Networks	12
Long-Reach Applications	34
Data Centers	36
Everon® Network Solutions	48

Programs and Resources	50
See the Light® Fiber Optic Training	51
Member Programs	. 52
Authorized Distributors	53
Technology Alliances	54
Technical Support	55
Engineering Services	56
Support and Resources	57

# Cable 101



Sun: UV Resistant Cable

Cloud: Water Blocked (wont be harmful in telecom room)

Snow: Wide range of indoor outdoor temperatures (installation temp, storage temp, and operations temp)

Flame: (Flame rated) Riser, plenum, or LSZH rated



#### Flame-Retardant (FR) Cable Portfolio

Corning's flame-retardant (FR) cable portfolio is expansive and vast. With a large variety of offerings, there may be some confusion and uncertainty regarding the best solutions for a customer's needs. Here's a quick cheat sheet to help you understand all the options and pick the best based on fiber type, fiber count, and application.



Indoor	Usage	Fiber Type	Fiber Count	Armored	Riser	Plenum
MIC°	The most commonly deployed indoor fiber optic cable utilizing tight-buffered (900 μm) fibers; ideal for mechanical splicing	OM1, OM3, OM4, OS2	2-144	Metallic	Yes	Yes
MIC DX	Indoor fiber optic cable utilizing tight-buffered (900 $\mu$ m) fibers and requiring dielectric (nonmetallic) armoring, eliminating the need for grounding or bonding; ideal for mechanical splicing	OM1, OM3, OM4, OS2	2-24	Dielectric	No	Yes
MIC 250 2.0	Indoor fiber optic cable utilizing loose tube (250 µm) fibers in plenum spaces, offering a smaller diameter cable; ideal for fusion splicing	OM1, OM3, OM4, OS2	12-144	Metallic	No	Yes
Fan-Out	Indoor fiber optic cable utilizing tight-buffered (900 µm) fibers and additional jacketing for more robust deployments where more individual fiber protection is required	OM1, OM3, OM4, OS2	2-24	No	Yes	Yes
Zipcord	Two tight-buffered (900 µm) fiber optic cables enabling the connection between the passive optical system and active electronics or simply active electronics	OM1, OM3, OM4, OS2	2	No	Yes	Yes
ActiFi*	Composite/hybrid cable made with both stranded copper and fiber, under one jacket—the fiber for data transmission and the stranded copper for remote powering; ideal for bringing power and fiber to the edge of the network	OS2	1-24	Yes	Yes	Yes



## Corning Flame-Retardant (FR) Cables (continued)

Indoor/ Outdoor	Usage	Fiber Type	Fiber Count	Armored	Riser	Plenum
FREEDM° LST™	EDM° Low-fiber-count indoor/outdoor loose tube (250 μm) fiber optic cable, utilizing a smaller diameter cable, eliminating the need for transition splicing; ideal for fusion splicing		6-24 (Riser) 6-12 (Plenum)	Yes (Riser) No (Plenum)	Yes	Yes
FREEDM LT	High-fiber-count indoor/outdoor fiber optic cable utilizing loose tube (250 μm) fibers, eliminating the need for transition splicing; ideal for fusion splicing	OM1, OM3, OM4, OS2	12-288 (Riser) 6-72 (Plenum)	Yes	Yes	Yes
FREEDM One	Indoor/outdoor fiber optic cable utilizing tight-buffered (900 µm) fibers, eliminating the need for transition splicing; ideal for mechanical connectorization	OM1, OM3, OM4, OS2	6-144	Yes	Yes	Yes
FREEDM Ribbon	High-fiber-count indoor/outdoor fiber optic ribbon cable	OS2	864	Yes	Yes	No
Zipcord	Two tight-buffered (900 µm) fiber optic cables enabling the connection between the passive optical system and active electronics or simply active electronics	OM1, OM3, OM4, OS2	2	No	Yes	Yes

Industrial/ LSZH™	Usage	Fiber Type	Fiber Count	Armored	Riser	Plenum
LSZH™	Limited smoke zero halogen (LSZH) jacketed indoor/outdoor cable utilizing loose tube (250 µm) fibers typically used in industrial/harsh/confined spaces (e.g., mines, oil and gas industry, etc.)	OM1, OM3, OM4, OS2	2-288	Yes	No	No
LSZH LST	LST Low-fiber-count, limited smoke zero halogen jacketed indoor/outdoor cable utilizing loose tube (250 µm) fibers typically used in industrial/ harsh/confined spaces (e.g., mines, oil and gas industry, etc.)		6-12	No	No	No
LSZH Ribbon (Gel-Filled)	High-fiber-count, limited smoke zero halogen jacketed indoor/outdoor cable utilizing ribbon fibers typically used in industrial/harsh/confined spaces (e.g., mines, oil and gas industry, etc.)	OM1, OM3, OM4, OS2	12-216	Yes	No	No



# Connectivity 101

FuseLite 2	UniCam
CONNING SERVICE SERVIC	
FuseLite® 2 Connectors  IBN and Data Center Applications  Single-mode (OS2) and Multimode (OM1-4)  SC and LC (UPC and APC)  Universal Handlers for Sumitomo and AFL Fusion Splicers	UniCam® Connectors  IBN and Data Center Applications  Single-mode (OS2) and Multimode (OM1-4)  ST®, SC, and LC (UPC and APC)
KF4 Active Clad Fusion Splicer  IBN and Data Center Applications  Compatible with FuseLite 1 and 2 Connectors  Compatible with 250 μm CCH Pigtailed Cassettes  Handlers Included 250 μm, 900 μm, FL2 SC/LC, and Fan-out	UniCam™ High Performance Toolkit  IBN and Data Center Applications  Compatible with ST, SC, and LC UniCams  Compatible with 900 μm, 2 mm, and 3 mm cables



# Your Fusion Splicer. Our Connector.

#### Our FuseLite® 2 Splice-On Connectors Bring It All Together.

It's no secret the market is shifting toward fusion splicing and away from field-installable connectors. But why? The cost of fusion splicers has dropped dramatically over time, eliminating the traditional barrier to entry. Thankfully, our splice-on connector portfolio has expanded with the launch of our FuseLite® 2 connector. Here's everything you need to know about our new, premier splice-on connector:

#### Why Terminate With FuseLite 2 Splice-On Connectors?

- Fusion splicing in the enterprise market is on the rise, due to affordable fusion-splicer options as well as labor preferences
- Offers consolidated packaging with less parts to assemble
- Available handlers allow for compatibility with various fusion-splicer models
- Factory-polished end face ensures optimal connector performance and cleanliness
- Ideal for reflectant-sensitive applications (e.g., video)
- Protect splice within the connector body; no splice trays required

# And don't forget the universal handler(s) (FL2-HLD-CON-SC-LC-S-A)!

Our handler is compatible with Sumitomo and AFL splicers

\*Descriptions listed only represent our core FuseLite 2 product offering. For our complete portfolio, please reach out to your local Corning sales engineer.

Feature	Benefit	Value
Fastam, nalishad	Saves time prepping connector	Labor savings
Factory-polished end face	Reduces risk of component damage	Lowers risk and increases quality
Handler Allows for termination with most fusion splicers		Reduces cost
Consolidated	Reduces packaging for installers and distributors to manage	Labor savings, complexity, and waste reduction
packaging	Less parts to assemble	Labor savings
	Eliminates need for splice tray	Reduces order complexity
100% Corning products	Corning quality, proven performance	Risk avoidance

	Part Numbers*					
	Part Numbers	Description	Visual Cues			
1	FL2-SCU-900-SM-6 FL2-SCU-900-SM-25	SC, UPC, OS2	Blue boot, blue shroud			
1	FL2-SC-900-OM1-6	SC, OM1	Beige boot, beige shroud			
-	FL2-LCU-900-SM-6 FL2-LCU-900-SM-25	LC, UPC, OS2	White boot, blue shroud			
-	FL2-LCA-900-SM-6 FL2-LCA-900-SM-25	LC, APC, OS2	White or green boot, green shroud			
1	FL2-LC-900-OM4-6 FL2-LC-900-OM4-25	LC, OM4	White or aqua boot, aqua shroud			
1	FL2-LC-900-OM1-6	LC, OM1	White or beige boot, beige shroud			
94	FL2-HLD-CON-SC-LC-S-A	Universal Splice Handler(s) (Sumitomo & AFL compatible)				

#### Federal Business (TAA Trade Agreement Act)

Some Federal Contracts/Projects require the product meet TAA requirement and on those orders please make sure to add -TAA after the 25 in the part number above (TAA product is only available in 25 packs).



# Hardware 101

# CCH Product Family Adapter Panel

Housing	# Panels	Fiber Capacity (SC/ST®)	Fiber Capacity* (LC-Dup)
CCH-01U	2	24	72
CCH-02U	4	48	144
CCH-03U	6	72	216
CCH-04U	12	144	432

Wall-M	lounted
Indoor	
WCH-02P SPH-01P	

Housing	# Panels	Fiber Capacity* (SC and ST/LC)
WCH-02P	2	24/28
WCH-04P	4	48/96
WCH-06P	6	72/144
WCH-12P	12	144/288





ICH-CS-06P-NH (-2P, -6P Available) IP67, NEMA 3S Rated



<sup>\*</sup>When using a 36 fiber LC-dup panel

# Pigtailed Cassettes

#### Why Terminate with CCH Pigtailed Cassettes?

- Fusion splicing is on the rise due to affordable fusion splicer options and labor preferences.
- Routing loose fibers, especially when splicing pigtails, is time consuming and requires increased skill level, leading to unnecessary risk.
- Rack-mounted and wall-mounted options available, eliminating the need for additional housings.

#### **Qualifying Questions**

- 1) What is your preferred method of termination? Field connectorization or fusion splicing?
- 2) Is time savings important to you?
- 3) How important is installer skill level?
- 4) Are you concerned about total solutions cost?
- 5) Is reducing complexity, risk, and waste appealing to you?
- 6) Not sure which configuration you need? Visit page 30 to build a CCH Pigtailed Cassette part number.

## Pigtailed Cassettes: Features, Benefits, and Values

Feature	Benefit	Value
	Saves time prepping splice cassette	Labor savings up to 50%
Factory pigtail routing and strain relief	Reduces risk or damage of components	Lowers risk and increases quality
	Maximizes usable termination capacity	Reduces total solution cost
Colored 900 µm at connector termination	Clear identification fibers vs. traditional non-colored pigtails	Lowers risk of cross-spliced fibers and costly field repairs
Colored 250 μm for splicing	Ease of routing and splicing (pre-prepped to 250 µm at splice point)	Labor savings, enables best splicer technology and highest quality
	Fewer part numbers, easy to order	Less risk, increased availability
Consolidated solution packaging	Reduced ordering complexity; reduced time to generate BOM	Labor savings, less complex
Consolidated solution packaging	Reduced packaging for installers and distributors to manage	Labor savings, complexity and waste reduction
	Heat shrinks included	Reduced downtime
100% Corning products	Corning quality, proven performance	Risk avoidance



# Quick Connect Program: In-Region Inventory

#### EDGE™ Uniboot Jumpers and our Core 1- and 2- Fiber Patch Cords and Pigtails Ship Within 48 Hours of Order Receipt

EDGE Uniboot Jumpers allow for the quick-and-easy conversion from a TIA-568 A-B polarity to a TIA-568 A-A polarity without exposing the fibers or needing any tools. This jumper comes with a straight-through polarity from the factory, but you can convert it to a flipped jumper. This uniboot design allows one cable to carry both fibers, reducing the jumper bulk when routing.

EDGE Uniboot Jumpers are manufactured with Corning® CleanAdvantage™ Technology with Optimized Dust Caps, eliminating the need for scoping and cleaning prior to initial field connection.

## **Qualifying Jumpers**

Description	Connector Code	Part Number	Lead Time		
Description	Connector Code	Part Number	< 250 pce	> 250 pce	
	OS2	787802GD120XXXM (1-10M)	2 days	10 days	
	OS2	787802GD120XXXM (15-50M)	2 days	10 days	
	OM3	797902TD120XXXM (1-10M)	2 days	10 days	
LC Uniboot/LC Uniboot	OM4	797902QD120XXXM (1-10M)	2 days	10 days	
2.0 mm DFX <sup>®</sup> 250 Riser	OM4	797902QD120XXXM (15-50M)	2 days	10 days	
	OM4	797902QD120XXXM-GR (1-5M)	2 days	10 days	
	OM4	797902QD120XXXM-RD (1-5M)	2 days	10 days	
	OM4	797902QD120XXXM-YL (1-5M)	2 days	10 days	

No minimum order quantity! 15-50M lengths are only available in increments of 5M.



#### Core Patch Cords and Pigtails

Cable assemblies are a basic component for all network infrastructure projects. Corning's preterminated assemblies use only high-quality optical fibers to ensure reliable performance. Our patch cords and pigtails comply are designed according to IEC 61300 performance while backed by Corning's 12-month product warranty.

## Qualifying Patch Cords and Pigtails

File on Torre		Catalan Number Draffic*	Lead Time		
Fiber Type	Jumper	Catalog Number Prefix*	< 250 pce	> 250 pce	
Single-mode Ultra	LC Duplex UPC - LC Duplex UPC	L040402G5120XXXM (1-10M)	2 days	5-6 weeks	
Single-mode Ultra	LC Duplex UPC - SC Duplex UPC	L047202G5120XXXM (1-10M)	2 days	5-6 weeks	
Single-mode Ultra	SC Duplex UPC - SC Duplex UPC	L727202G5120XXXM (1-10M)	2 days	5-6 weeks	
Single-mode Ultra	LC Simplex UPC - LC Simplex UPC	L020201G2131XXXM (1-10M)	2 days	5-6 weeks	
Single-mode Ultra	SC Simplex APC - SC Simplex APC	L444401G2131XXXM (1-10M)	2 days	5-6 weeks	
Single-mode Ultra	SC Simplex APC Pigtail	L004401G2131XXXM (1-10M)	2 days	5-6 weeks	
OM3	LC Simplex UPC Pigtail	L000201G2131XXXM (1-10M)	2 days	5-6 weeks	
OM4	LC Duplex UPC Pigtail	L000402G5120XXXM (1-10M)	2 days	5-6 weeks	
OM3	LC Duplex UPC - LC Duplex UPC	L050502T5120XXXM (1-10M)	2 days	5-6 weeks	
OM4	LC Duplex UPC - LC Duplex UPC	L050502Q5120XXXM (1-10M)	2 days	5-6 weeks	

<sup>\*</sup>Riser only, available lengths are 1-10M





# Local Area Networks

OM1

62.5 μm Multimode Fiber

OM3

50  $\mu m$  Multimode Fiber

OM4

 $50~\mu m$  Multimode Fiber

OS2

Single-Mode Fiber

Don't see what you're looking for?

Visit our online product catalog at **www.corning.com/opcomm** for product information that's easy to find, download, or print as needed.



#### Transmission Performance

	OM1	OM3	OM4	OS2
Optical Fiber Type	62.5 μm Multimode	50 μm Multimode	50 μm Multimode	Single-Mode
Wavelength (nm)	850/1300	850/1300	850/1300	1310/1550
Maximum Loose Tube Attenuation (dB/km)	3.4/1.0	3.0/1.0	3.0/1.0	0.4/0.3
Maximum Tight-Buffered Cabled Attenuation (dB/km)	2.8/1.0	2.8/1.0*	2.8/1.0*	0.65/0.5
Minimum Overfilled Launch Bandwidth (MHz•km)	200/500	1500/500	3500/500	-/-
Minimum Effective Modal Bandwidth (MHz•km)	2200/-	2000/-	4700/ –	-/-

	OM1	OM3	OM4	OS2
1 Gigabit Ethernet Distance (m)	300/550	1000/600	1000/600	5000/-
10 Gigabit Ethernet Distance (m)	33/-	300/-	550/ — <sup>†</sup>	10000/40000
40 Gigabit Ethernet Distance (m)	-/-	100/-	150/ –	10000 (40GBASE-LR4)
100 Gigabit Ethernet Distance (m)	-/-	100/-	150/ –	10000 (100GBASE-LR4) 40000 (100GBASE-ER4)

<sup>\*</sup>FREEDM° LST™ cable attenuation is 3.0 dB/1.0 km.

'IEEE 802.3 specifies a maximum distance of 400 m for 10GBASE-SR transmission. 550 m is considered an acceptable engineered-length distance utilizing a complete Corning solution.



# OM1 (62.5 µm Multimode Fiber)

	Indoor Cable						
MIC* Cable (Non-Armored)  Fiber Count  Up to 24F available		MIC DX Armored Cable (Nonmetallic) Up to 24F available	MIC Interlocking Armored Cable (Metallic) Up to 24F available		2.0-mm Zipcord Cable		
	Riser	Plenum	Plenum	Riser	Plenum	Riser	Plenum
6	006K81-31130-24	006K88-31130-29	006K88-31130-D3	006K81-31130-A1	006K88-31130-A3	002K51-31330-24	002K58-31330-24
12	012K81-33130-24	012K88-33130-29	012K88-33130-D3	012K81-33130-A1	012K88-33130-A3		
24	024K81-33130-24	024K88-33130-29	024K88-33130-D3	024K81-33130-A1	024K88-33130-A3		

	Indoor/Outdoor Cable				Outdo	or Cable	
Fiber Count	FREEDM® One Cable Up to 24F available		FREEDM LST™ Cable Up to 24F available	FREEDM Loose Tube Cab Riser available up to 288F/		ALTOS® Cable Up to 288F available	
	Riser	Plenum	Riser	Riser	Plenum	Dielectric (FastAccess®)	Armored
6	006K8F-31130-29	006K8P-31130-29	006KSF-T4130D20	006KUF-T4130D20	006KWP-T4130D20	006KU4-T4730D20	006KUC-T4130D20
12	012K8F-31130-29	012K8P-31130-29	012KSF-T4130D20	012KUF-T4130D20	012KWP-T4130D20	012KU4-T4730D20	012KUC-T4130D20
24	024K8F-31130-29	024K8P-31130-29	024KSF-T4130D20	024KUF-T4130D20	024KWP-T4130D20	024KU4-T4730D20	024KUC-T4130D20
						048KU4-T4730D20	
						072KU4-T4730D20	

	Standard Panels				
Fiber Count	LC	SC Duplex	ST° Compatible		
6	CCH-CP06-A8	CCH-CP06-91	CCH-CP06-15T		
12	CCH-CP12-A8	CCH-CP12-91	CCH-CP12-15T		
24	CCH-CP24-A8				

Pigtailed Cassettes*				
Fiber Count	LC	SC Duplex	ST Compatible	
6	CCH-CS-06-A8-P00KE	CCH-CS06-91-P00KE	CCH-CS06-5T-P00KE	
12	CCH-CS12-A8-P00KE	CCH-CS12-91-P00KE	CCH-CS12-5T-P00KE	
24	CCH-CS24-A8-P00KE			

Termination	Performance	LC	SC	ST Compatible	Toolkits	
UniCam* Connectors	High Performance (0.5 dB maximum)	95-000-99*	95-000-41*	95-000-51*	UniCam™ High-Performance Installation Toolkit	TKT-UNICAM-PFC
UniCam Connectors	Standard Performance (0.75 dB maximum)		95-000-40*	95-000-50	UCL KF4 Fusion Splicer/	KF4-COC1
FuseLite® 2 Connector	Maximum 0.30 dB	FL2-LC-900-OM1-6†	FL2-SC-900-OM1-6†		FL2 Tool	KI4-COCI

<sup>\*</sup>Add "-Z" to UniCam connector part number for 25/pack organizer pack (e.g., 95-000-99-Z). Includes boots for 900 µm only. †25 packs available of FuseLite 2 by changing the 6 to 25



## OM1 (62.5 µm Multimode Fiber)

	Rack-Mountable Hardware
CCH-01U	Closet Connector Housing, 1U, accepts up to two CCH panels or cassettes
CCH-02U	Closet Connector Housing, 2U, accepts up to four CCH panels or cassettes
CCH-03U	Closet Connector Housing, 3U, accepts up to six CCH panels or cassettes
CCH-04U	Closet Connector Housing, 4U, accepts up to 12 CCH panels or cassettes

	Hardware Accessories		
SPH-DIN-KIT	DIN Rail Mounting Kit for SPH-01P		
ICH-SPLC-12	Splice Tray Holder for ICH-12P		
CCHA-LOCK-KIT	Hardware Lock Kit for CCH and WCH housings only		
HDWR-LOCK-KIT	Hardware Lock Kit		
HDWR-GRND-KIT	Hardware Grounding Kit		

	Wall-Mountable Hardware
SCH-01C	Single-Cassette Housing, holds one CCH cassette
SPH-01P	Single-Panel Housing, holds one CCH connector panel
WCH-02P	Wall-Mountable Connector Housing, holds two CCH connector panels or cassettes
WCH-04P	Wall-Mountable Connector Housing, holds four CCH connector panels or cassettes
WCH-06P	Wall-Mountable Connector Housing, holds six CCH connector panels or cassettes
EDC-CS-02P-NH*	Environmental Distribution Center, holds two CCH cassettes', panels or modules, NEMA 4X
EDC-CS-06P-NH*	Environmental Distribution Center, holds six CCH CCH cassettes', panels or modules, NEMA 4X
EDC-12P-NH*	Environmental Distribution Center, holds 12 CCH connector panels, NEMA 4X
ICH-CS-02P	Industrial Connector Housing, holds two CCH connector panels or cassettes, NEMA 3S
ICH-CS-06P	Industrial Connector Housing, holds six CCH connector panels or cassettes, NEMA 3S
ICH-12P	Industrial Connector Housing, holds 12 CCH connector panels, NEMA 3S

<sup>\*</sup>EDC also available for order in stainless steel.

'cassettes = pigtail cassettes, splice cassettes, termination cassettes

les	2-Fiber Jumpers,	Riser (M length*)
Q	050502K512000xxxM	LC Duplex to LC Duplex
L.	575702K512000xxxM	SC Duplex to SC Duplex
ssel	505002K512000xxxM	ST* Compatible to ST Compatible
⋖	055702K512000xxxM	LC Duplex to SC Duplex
ple	505702K512000xxxM	ST Compatible to SC Duplex

\*Also available in feet xxx = jumper length



# OM3 (50 µm Multimode Fiber)

			Indoor	Cable			
Fiber Count	MIC® Cable (Non-Armored) Up to 24F available		MIC DX Armored Cable (Nonmetallic) Up to 24F available	MIC Interlocking Armored Cable (Metallic)  Up to 24F available  2.0-mm Zipcord Cable			
Count	Riser	Plenum	Plenum	Riser	Plenum	Riser	Plenum
6	006T81-31180-24	006T88-31180-29	006T88-31180-D3	006T81-31180-A1	006T88-31180-A3	002T51-31380-24	002T58-31380-24
12	012T81-33180-24	012T88-33180-29	012T88-33180-D3	012T81-33180-A1	012T88-33180-A3		
24	024T81-33180-24	024T88-33180-29	024T88-33180-D3	024T81-33180-A1	024T88-33180-A3		

		Indoo	or/Outdoor Cable		
Fiber Count	FREEDM® One Cable Up to 24F available		FREEDM LST™ Cable Up to 24F available	FREEDM Loose Tube Cab Riser available up to 288F/	ole Plenum available up to 72F
	Riser	Plenum	Riser	Riser	Plenum
6	006T8F-31180-29	006T8P-61180-29	006TSF-T4180D20	006TUF-T4180D20	006TWP-T4180D20
12	012T8F-31180-29	012T8P-61180-29	012TSF-T4180D20	012TUF-T4180D20	012TWP-T4180D20
24	024T8F-31180-29	024T8P-31180-29	024TSF-T4180D20	024TUF-T4180D20	024TWP-T4180D20

Outdoo	or Cable
ALTOS® Cable Up to 288F available	
Dielectric (FastAccess®)	Armored
006TU4-T4780D20	006TUC-T4180D20
012TU4-T4780D20	012TUC-T4180D20
024TU4-T4780D20	024TUC-T4180D20
048TU4-T4780D20	
072TU4-T4780D20	

Standard Panels			
Fiber Count	LC	SC Duplex	ST° Compatible
6	CCH-CP06-E4	CCH-CP06-E7	CCH-CP06-H3
12	CCH-CP12-E4	CCH-CP12-E7	CCH-CP12-H3
24	CCH-CP24-E4		

Pigtailed Cassettes			
Fiber Count	LC	SC Duplex	ST Compatible
6	CCH-CS06-E4-P00TE	CCH-CS06-E7-P00TE	CCH-CS06-H3-P00TE
12	CCH-CS12-E4-P00TE	CCH-CS12-E7-P00TE	CCH-CS12-H3-P00TE
24	CCH-CS24-E4-P00TE		

Termination	Performance	LC	SC	ST Compatible
UniCam® Connectors	High Performance (0.5 dB maximum)	95-050-99-X*	95-050-41-X*	95-050-51-X*
Anaerobic Connectors	Standard Performance	95-051-98-SP-X	95-051-41-SP-X	95-051-52-SP-X
FuseLite® 2 Connector	Maximum 0.30 dB	FL2-LC-900-OM4-6†	FL2-SC-900-OM4-6†	

Toolkits		
UniCam™ High-Performance Installation Toolkit	TKT-UNICAM-PFC	
UCL KF4 Fusion Splicer/ FL2 Tool	KF4-COC1	



<sup>\*</sup>Add "-2" to UniCam connector part number for 25/pack organizer pack (e.g., 95-050-99-Z). Includes boots for 900 µm only. †25 packs available of FuseLite 2 by changing the 6 to 25

	Rack-Mountable Hardware
CCH-01U	Closet Connector Housing, 1U, accepts up to two CCH panels or cassettes
CCH-02U	Closet Connector Housing, 2U, accepts up to four CCH panels or cassettes
CCH-03U	Closet Connector Housing, 3U, accepts up to six CCH panels or cassettes
CCH-04U	Closet Connector Housing, 4U, accepts up to 12 CCH panels or cassettes

Hardware Accessories		
SPH-DIN-KIT DIN Rail Mounting Kit for SPH		
ICH-SPLC-2	Splice Tray Holder for ICH-02P	
ICH-SPLC-6	Splice Tray Holder for ICH-06P	
CCHA-LOCK-KIT	Hardware Lock Kit for CCH and WCH housings only	
HDWR-LOCK-KIT	Hardware Lock Kit	
HDWR-GRND-KIT	Hardware Grounding Kit	

	Wall-Mountable Hardware
SCH-01C	Single-Cassette Housing, holds one CCH cassette
SPH-01P	Single-Panel Housing, holds one CCH connector panel
WCH-02P	Wall-Mountable Connector Housing, holds two CCH connector panels or cassettes
WCH-04P	Wall-Mountable Connector Housing, holds four CCH connector panels or cassettes
WCH-06P	Wall-Mountable Connector Housing, holds six CCH connector panels or cassettes
EDC-CS-02P-NH*	Environmental Distribution Center, holds two CCH splice cassettes, NEMA 4X
EDC-CS-06P-NH*	Environmental Distribution Center, holds six CCH splice cassettes, NEMA 4X
EDC-12P-NH*	Environmental Distribution Center, holds 12 CCH connector panels, NEMA 4X
ICH-CS-02P	Industrial Connector Housing, holds two CCH connector panels, NEMA 3S
ICH-CS-06P	Industrial Connector Housing, holds six CCH splice cassettes, NEMA 3S
ICH-12P	Industrial Connector Housing, holds 12 CCH connector panels, NEMA 3S

\*EDC also available for order in stainless steel.

2-Fiber Jumpers, Riser (M length*)		
050502T512000xxxM <sup>†</sup>		LC Duplex to LC Duplex
575702T512000xxxM <sup>†</sup>		SC Duplex to SC Duplex
505002T512000xxxM <sup>†</sup>		ST* Compatible to ST Compatible
055702T512000xxxM <sup>†</sup>		LC Duplex to SC Duplex
505702T512000xxxM <sup>†</sup>		ST Compatible to SC Duplex

xxx = jumper length †Add "L" prefix for Core Jumpers

Please see page 20 for compatible accessories



# OM4 (50 μm Multimode Fiber)

	Indoor Cable							
Fiber Count	MIC° Cable (Non-Armored) Up to 24F available		MIC DX Armored Cable (Nonmetallic) Up to 24F available	MIC Interlocking Armored Cable (Metallic) Up to 24F available		2.0-mm Zipcord Cable		
	Riser	Plenum	Plenum	Riser	Plenum	Riser	Plenum	
6	006T81-31190-24	006T88-31190-29	006T88-31190-D3	006T81-31190-A1	006T88-31190-A3	002T51-31390-24	002T58-31390-24	
12	012T81-33190-24	012T88-33190-29	012T88-33190-D3	012T81-33190-A1	012T88-33190-A3			
24	024T81-33190-24	024T88-33190-29	024T88-33190-D3	024T81-33190-A1	024T88-33190-A3			

	Indoor/Outdoor Cable							
Fiber Count	FREEDM® One Cable Up to 24F available		FREEDM LST™ Cable Up to 24F available	FREEDM Loose Tube Cable Riser available up to 288F/Plenum available up to 72				
	Riser	Plenum	Riser	Riser	Plenum			
6	006T8F-31190-29	006T8P-31190-29	006TSF-T4190D20	006TUF-T4190D20	006TWP-T4190D20			
12	012T8F-31190-29	012T8P-31190-29	012TSF-T4190D20	012TUF-T4190D20	012TWP-T4190D20			
24	024T8F-31190-29	024T8P-31190-29	024TSF-T4190D20	024TUF-T4190D20	024TWP-T4190D20			
48	048T8F-61190-29	048T8P-61190-29		048TUF-T4190D20	048TWP-T4190D20			

	Outdoor Cable						
PF	ALTOS® Cable Up to 288F available						
	Dielectric (FastAccess®)	Armored					
	006TU4-T4790D20	006TUC-T4190D20					
	012TU4-T4790D20	012TUC-T4190D20					
	024TU4-T4790D20	024TUC-T4190D20					
	048TU4-T4790D20	048TUC-T4190D20					
	072TU4-T4790D20	072TUC-T4190D20					

Standard Panels						
Fiber Count	LC	SC Duplex	ST* Compatible			
6	CCH-CP06-E4	CCH-CP06-E7	CCH-CP06-H3			
12	CCH-CP12-E4	CCH-CP12-E7	CCH-CP12-H3			
24	CCH-CP24-E4					

Pigtailed Cassettes							
Fiber Count	LC	SC Duplex	ST Compatible				
6	Available†	CCH-CS06-E6-P00QE	CCH-CS06-H3-P00QE				
12	CCH-CS12-E4-P00QE	CCH-CS12-E6-P00QE	CCH-CS12-H3-P00QE				
24	CCH-CS24-E4-P00QE						

Termination	Performance	LC	SC	ST Compatible	Toolkits	
UniCam® Connectors	High Performance (0.5 dB maximum)	95-050-99-X*	95-050-41-X*	95-050-51-X*	UniCam" High-Performance Installation Toolkit	TKT-UNICAM-PFC
Anaerobic Connectors	Standard Performance	95-051-98-SP-X	95-051-41-SP-X	95-051-52-SP-X		
FuseLite® 2 Connector	Maximum 0.30 dB	FL2-LC-900-OM4-6 <sup>†</sup>	FL2-SC-900-OM4-6 <sup>†</sup>		UCL KF4 Fusion Splicer/ FL2 Tool	KF4-COC1

<sup>\*</sup>Add "-Z" to UniCam connector part number for 25/pack organizer pack (e.g., 95-050-99-Z). Includes boots for 900  $\mu$ m only.



<sup>†25</sup> packs available of FuseLite 2 by changing the 6 to 25

## OM4 (50 μm Multimode Fiber)

	Rack-Mountable Hardware	Hardware Accessories		
CCH-01U Closet Connector Housing, 1U, accepts up to two CCH panels or cassettes		SPH-DIN-KIT	DIN Rail Mounting Kit for SPH	
	CCH-02U Closet Connector Housing, 2U, accepts up to four CCH panels or cassettes		Splice Tray Holder for ICH-02P	
CCH-02U			Splice Tray Holder for ICH-06P	
CCH-03U	CCH-03U Closet Connector Housing, 3U, accepts up to six CCH panels or cassettes		Hardware Lock Kit for CCH and WCH housings only	
			Hardware Lock Kit for LANscape® hardware (not CCH or WCH	
CCH-04U	Closet Connector Housing, 4U, accepts up to 12 CCH panels or cassettes	HDWR-GRND-KIT	Hardware Grounding Kit for LANscape hardware	

Wall-Mountable Hardware						
SCH-01C	Single-Cassette Housing, holds one CCH cassette					
SPH-01P	Single-Panel Housing, holds one CCH connector panel					
WCH-02P	Wall-Mountable Connector Housing, holds two CCH connector panels or cassettes					
WCH-04P	Wall-Mountable Connector Housing, holds four CCH connector panels or cassettes					
WCH-06P	Wall-Mountable Connector Housing, holds six CCH connector panels or cassettes					
EDC-CS-02P-NH*	Environmental Distribution Center, holds two CCH splice cassettes, NEMA 4X					
EDC-CS-06P-NH*	Environmental Distribution Center, holds six CCH splice cassettes, NEMA 4X					
EDC-12P-NH*	Environmental Distribution Center, holds 12 CCH connector panels, NEMA 4X					
ICH-CS-02P	Industrial Connector Housing, holds two CCH splice cassettes, NEMA 3S					
ICH-CS-06P	Industrial Connector Housing, holds six CCH splice cassettes, NEMA 3S					
ICH-12P	Industrial Connector Housing, holds 12 CCH connector panels, NEMA 3S					

<sup>\*</sup>EDC also available for order in stainless steel.

2-Fiber Jumpers, Riser (M length*)				
050502Q512000xxxM <sup>†</sup>	LC Duplex to LC Duplex			
575702Q512000xxxM <sup>†</sup>	SC Duplex to SC Duplex			
505002Q512000xxxM <sup>†</sup>	ST° Compatible to ST Compatible			
055702Q512000xxxM <sup>†</sup>	LC Duplex to SC Duplex			
505702Q512000xxxM <sup>†</sup>	ST Compatible to SC Duplex			

\*Also available in feet xxx = jumper length †Add "L" prefix for Core Jumpers

Please see **page 20** for compatible accessories



## OS2 (Single-Mode Fiber)

	Indoor Cable										
Fiber	MIC <sup>®</sup> Cable (Non-Armored) Up to 24F available				MIC Interlocking Armored Cable (Metallic) Up to 24F available		2.0-m	2.0-mm Zipcord Cable			
Count	Riser	Plenum	Plenum		Riser	Plen	num Riser			Plenum	
6	006E81-31131-24	006E88-31131-29	006E88-31131-D3		006E81-31131-A1	006	5E88-31131-A3 002E		51-31331-24	002E58-31331-24	
12	012E81-33131-24	012E88-33131-29	012E88-33	012E88-33131-D3		012E81-33131-A1	0128	88-33131-A3			
24	024E81-33131-24	024E88-33131-29	024E88-33	131-D3		024E81-33131-A1	024E88-33131-A3				
ActiFi® Composite Cable Indoor/Outdoor Cable											
Fiber Count	Part Number	Description		FREEDM* One Cable  FREEDM LST" Cable  In to 24F available  In to 24F available  Riser available up to 288F/Plen							

	ActiFi® Composite Cable						
Fiber Count	Part Number	Description					
2	002Z48-21Z31MB2	Tight-Buffered Plenum, 20 AWG, 2 copper conductors					
2	002Z68-21Y31MB2	Tight-Buffered Plenum, 16 AWG, 2 copper conductors					
4	004Z48-41V31M29	Tight-Buffered Plenum, 18 AWG, 4 copper conductors					
4	004ZDF-41W01M20	250 μm I/O Riser, 12 AWG, 4 copper conductors					
6	006ZT8-61V01M20	250 μm Plenum, 18 AWG, 6 copper conductors					
6	006ZT8-61Y01M20	250 μm Plenum, 16 AWG, 6 copper conductors					
6	006ZTF-61Y01M20	250 μm I/O Riser, 16 AWG, 6 copper conductors					
12	012ZT8-M1Y01MA3	250 μm Plenum with interlocking armor, 16 AWG, 12 copper conductors					

Indoor/Outdoor Cable									
Fiber Count	FREEDM® One Cabl Up to 24F available	2	FREEDM LST™ Cable Up to 24F available	FREEDM Loose Tube Cable Riser available up to 288F/Plenum available up to 72F					
	Riser	Plenum	Riser	Riser	Plenum				
6	006E8F-31131-29	006E8P-31131-29	006ESF-T4101D20	006EUF-T4101D20	006EWP-T4101D20				
12	012E8F-3113-29	012E8P-31131-29	012ESF-T4101D20	012EUF-T4101D20	012EWP-T4101D20				
24	024E8F-31131-29	024E8P-31131-29	024ESF-T4101D20	024EUF-T4101D20	024EWP-T4101D20				

	Outdoor Cable				
	Fiber Count	Outdoor SST-Ribbon™ Ca	able	ALTOS <sup>®</sup> Cable with Binderless FastAccess <sup>®</sup> Technology <i>Up to 72F available</i>	ALTOS Lite with FastAccess Technology Up to 72F available
		Dielectric	Armored	Dielectric	Armored
1	6	006ZC4-14100D53	006ZC5-14100D53		
	12	012ZC4-14100D53	012ZC5-14100D53	012ZU4-T4F22D20*	012ZUC-T4F22D20*
ł	24	024ZC4-14100D53	024ZC5-14100D53	024ZU4-T4F22D20*	024ZUC-T4F22D20°
	48	048ZC4-14100D53	048ZC5-14100D53	048ZU4-T4F22D20°	048ZUC-T4F22D20*
ł	72	07Z2C4-14100D53	072ZC5-14100D53	072ZU4-T4F22D20°	072ZUC-T4F22D20°
	144	0144ZC4-14100D53	0144ZC5-14100D53		

 $<sup>^*</sup>Contain\ only\ Corning ^{\otimes}\ SMF-28 ^{\otimes}\ Ultra\ fiber.$ 

## OS2 (Single-Mode Fiber)

Standard Panels				
Fiber Count	LC	SC Duplex	ST® Compatible	
6	CCH-CP06-A9	CCH-CP06-59	CCH-CP06-19T	
12	CCH-CP12-A9	CCH-CP12-59	CCH-CP12-19T	
24	CCH-CP24-A9			
36	CCH-CP36-AE			

Pigtailed Cassettes				
Fiber Count	LC	SC Duplex	ST Compatible	
6	CCH-CS06-A9-P00RE	CCH-CS06-59-P00RE	CCH-CS06-6T-P00RE	
12	CCH-CS12-A9-P00RE	CCH-CS12-59-P00RE	CCH-CS12-6T-P00RE	
24	CCH-CS24-A9-P00RE			

Termination	Performance	LC	SC	ST Compatible
UniCam® Connectors UPC	High Performance (0.5 dB maximum)	95-200-99*	95-200-41*	95-200-51*
UniCam Connectors APC	High Performance (0.75 dB maximum)	95-200-94*	95-200-44*	
Anaerobic Connectors	Standard Performance	95-201-98-SP	95-201-41-SP	95-201-52-SP
FuseLite® 2 Connector	Maximum 0.30 dB	FL2-LCU-900-SM-6 <sup>†</sup>	FL2-SCU-900-SM-6†	

Toolkits		
UniCam™ High-Performance Installation Toolkit	TKT-UNICAM-PFC	
UCL KF4 Fusion Splicer/ FL2 Tool	KF4-COC1	

<sup>\*</sup>Add "-Z" to UniCam connector part number for 25/pack organizer pack (e.g., 95-050-99-Z). Includes boots for 900  $\mu$ m only. †25 packs available of FuseLite 2 by changing the 6 to 25

	Rack-Mountable Hardware		
CCH-01U	Closet Connector Housing, 1U, accepts up to two CCH panels or cassettes		
CCH-02U	Closet Connector Housing, 2U, accepts up to four CCH panels or cassettes		
CCH-03U	Closet Connector Housing, 3U, accepts up to six CCH panels or cassettes		
CCH-04U	Closet Connector Housing, 4U, accepts up to 12 CCH panels or cassettes		

Hardware Accessories		
ICH-SPLC-2	Splice Tray Holder for ICH-02P	
ICH-SPLC-6	Splice Tray Holder for ICH-06P	
CCHA-LOCK-KIT	Hardware Lock Kit for CCH and WCH housings only	
HDWR-LOCK-KIT	Hardware Lock Kit for LANscape® hardware (not CCH or WCH)	
HDWR-GRND-KIT	Hardware Grounding Kit for LANscape hardware	

Wall-Mountable Hardware		
SCH-01C	Single-Cassette Housing, holds one CCH cassette	
SPH-01P	Single-Panel Housing, holds one CCH connector panel	
WCH-02P	Wall-Mountable Connector Housing, holds two CCH connector panels or cassettes	
WCH-04P	Wall-Mountable Connector Housing, holds four CCH connector panels or cassettes	
WCH-06P	Wall-Mountable Connector Housing, holds six CCH connector panels or cassettes	
EDC-CS-02P-NH*	Environmental Distribution Center, holds two CCH splice cassettes, NEMA 4X	

 $<sup>{}^*\!</sup>EDC\ also\ available\ for\ order\ in\ stainless\ steel.$ 



# OS2 (Single-Mode Fiber)

	Wall-Mountable Hardware (cont.)		
EDC-12P-NH*	Environmental Distribution Center, holds 12 CCH connector panels, NEMA 4X		
ICH-CS-02P	Industrial Connector Housing, holds two CCH splice cassettes, NEMA 3S		
ICH-CS-06P	Industrial Connector Housing, holds six CCH splice cassettes, NEMA 3S		
ICH-12P	Industrial Connector Housing, holds 12 CCH connector panels, NEMA 3S		
SPH-CS12-A9-POORE	Single-Panel Housing with Panel and 12 single-mode LC UPC pigtails preinstalled		
SPH-CS24-A9-P00RE	Single-Panel Housing with Panel and 24 single-mode LC UPC pigtails preinstalled		

 $<sup>{}^*\!</sup>EDC\ also\ available\ for\ order\ in\ stainless\ steel.$ 

2-Fiber Jumpers, Riser (M length*)		
040402G512000xxxM <sup>†</sup>	LC Duplex to LC Duplex	
727202G512000xxxM <sup>†</sup>	SC Duplex to SC Duplex	
616102G512000xxxM <sup>†</sup>	ST* Compatible to ST Compatible	
047202G512000xxxM <sup>†</sup>	LC Duplex to SC Duplex	
617202G512000xxxM <sup>†</sup>	ST Compatible to SC Duplex	

\*Also available in feet xxx = jumper length †Add "L" prefix for Core Jumpers

Please see page 20 for compatible accessories



#### Accessories

Fan-Out Kits		
FAN-BT25-06	Buffer Tube Fan-Out Kit, indoor, six fibers, 25-in legs, for use in temperature-controlled environments only	
FAN-BT25-12	Buffer Tube Fan-Out Kit, indoor, 12 fibers, 25-in legs, for use in temperature-controlled environments only	
FAN-OD25-06	Buffer Tube Fan-Out Kit, outdoor, six fibers, 25-in legs, for use in all applications	
FAN-OD25-12	Buffer Tube Fan-Out Kit, outdoor, 12 fibers, 25-in legs, for use in all applications	
FUR-XXF (12/24)	(12/24) Universal Routing Kit for 12 and 24F Loose Tube Cable	

Consumables		
FCC-WIPES	Fiber Optic Wipes	
FCC-CLEANER-FIBER	Fiber Optic Cleaning Fluid	
CLEANER-PORT-LC	Single-Fiber Port Cleaner, LC and keyed LC	
CLEANER-PORT-2.5	Single-Fiber Port Cleaner, SC and ST® compatible	
2806031-01	Heat-Shrink Fusion-Splice Protectors, single- fiber, 60-mm long, Qty 50	

Splice Closures							
80611486608	Fiber Optic Splice Case 2178-S, 96 single-fusion/288 mass-fusion capacity						
80611486525	Fiber Optic Splice Case 2178-LS, 288 single-fusion/864 mass-fusion capacity with four cable entry kits and four ground lugs						
80611622681	533 SLiC* Fiber Aerial Closure with no tray						

Test Equipment					
CHECKPOINT PRO	Fiber Traffic Identifier with indicator				
VFL-350	Visual Fault Locator, 2.5-mm ferrule adapter				

2527	Fiber Optic Splice Tray, compatible with 24 single-fusion or 144 mass-fusion splices						
SLIC-AC-HB2	Extended Hanger Bracket						
Accessories for 2178 Closures							
necessories for 2110 closures							
2181-LS	Cable Addition Kit for fiber optic splice case 2178-LS series						
2543-D-288RF Tray Fiber Optic Splice Tray, 288 ribbon-fiber capacity							
2534-D-96SF tray	Fiber Optic Splice Tray, 96 single-fusion capacity						

Accessories for SLiC Closures

Ribbon Cable Accessories						
RST	Ribbon Splitting Tool					
UAT-3	Universal Access Tool					
HFC-FURC-KIT-C	Base Furcation Kit (Bulk Splicing)					
HFC-FURC-KIT-SUP-1	Supplemental Furcation Kit (Field Termination)					







Buffer Tube Fan-Out Kit

LC Port Cleaner

Ribbon Splitting Tool



#### How to Build a Cable Part Number

#### **ALTOS®** Outdoor Cable



#### 1 Select fiber count

#### ALTOS° Dielectric

Single jacket with FastAccess\* binderless technology (12-72) Single jacket with FastAccess (6-288) Single jacket (6-432) Double jacket (6-288)

#### ALTOS Armored

Single jacket, single armor with FastAccess (12-72) Single jacket, single armor (6-432) Double jacket, double armor (12-288) Triple jacket, double armor (12-288)

#### **ALTOS Low Temperature**

Single jacket (12-288) Single jacket, single armor (12-288) Double jacket, single armor (12-288)

#### **2** Select fiber code

 $K = 62.5 \mu m Multimode (OM1)$ 

 $T = 50 \mu m Multimode (OM2/OM3/OM4)$ 

E = Single-mode (G.652.D)

L = Single-mode (G.652.D) Corning<sup>®</sup> SMF-28e+<sup>®</sup> LL

Z = Single-mode (G.652.D/G.657.A1) Corning° SMF-28° Ultra

P = Single-mode (G.652) SMF-28 ULL

F = Single-mode (G.655) Corning® LEAF®

#### 3 Defines cable type

U = ALTOS loose tube cable with 2.55 mm buffer tubes

#### 4 Select outer jacket.

- 4 = All-dielectric
- 5 = Double jacket, single armor
- 6 = Triple jacket, double armor (12-216)
- C = Single jacket, single armor (6-288)
- D = Double jacket, double armor (12-216)
- E = Double jacket, all-dielectric

#### **5** Select fiber placement

T = 12 fibers/buffer tube (standard)

6 = 6 fibers/buffer tube

#### 6 Select length markings

- 3 = Markings in meters
- 4 = Markings in feet (standard)

#### 7 Select tensile strength/ special jacket feature

1 = 2700N/600 lbf (standard)

7 = ALTOS cable with FastAccess technology

F = Binderless FastAccess technology

#### Select performance option code

 $30 = 62.5 \,\mu\text{m}$  Multimode (OM1)

 $31 = 50 \mu m Multimode (OM2)$ 

 $80 = 50 \,\mu\text{m}$  Multimode (OM3)

 $90 = 50 \mu m Multimode (OM4)$ 

01 = Single-mode (OS2) (max. attenuation 0.4/0.4/.03 dB/km)

00 = Single-mode (OS2) (max. attenuation 0.4/0.4/.03 dB/km)

22 = Single-mode (OS2) (max. attenuation 0.4/0.4/.03 dB/km)

19 = Single-mode (Ultra Low-Loss) (max. attenuation 0.4/0.4/.03 dB/km)

01 = Single-mode NSDSF\* (max. attenuation 0.4/0.4/0.03 dB/km)

#### 9 Select cable type

D = Gel-free cable

A = Gel-filled cable

F = ALTOS gel-free low-temperature cable

C = ALTOS gel-filled low-temperature cable

#### 10 Defines special requirements

20 = No special requirements



<sup>\*</sup>Non-zero dispersion-shifted single-mode fiber

#### How to Build a Cable Part Number

#### FREEDM<sup>®</sup>/LSZH<sup>™</sup> Indoor/Outdoor Loose Tube Cable



#### 1 Select fiber count

#### **FREEDM°**

Plenum (12-72) Riser (12-288)

#### **FREEDM with Interlocking Armor**

Plenum (12-72) Riser (12-288)

#### FREEDM LST™

Plenum (2-12) Riser (2-24)

#### FREEDM LST with Interlocking Armor

Riser (2-24)

#### LSZH™

Single jacket (12-288) Double jacket (12-288)

Corrugated armor (12-288)

Interlocking armor (12-288)

Double jacket rodent-resistant (12-288)

#### Industrial LSZH Tray-Rated

Single jacket (12-288)

Double jacket (12-288)

Double jacket, corrugated armor (12-288)

Double jacket, interlocking armor (12-288)

Double jacket rodent-resistant (12-288) Mining and petrochemical (12-288)

Oil-resistant armor (12-288)

Oil-resistant light armor (12-288)

#### 2 Select fiber code

 $K = 62.5 \mu m Multimode (OM1)$ 

 $T = 50 \mu m Multimode (OM2/OM3/OM4)$ 

E = Single-mode (G.652.D) Corning SMF-28e+

Z = Single-mode (G.652.D/G.657.A1) Corning<sup>®</sup> SMF-28<sup>®</sup> Ultra bend-insensitive fiber

#### 3 Select cable type

U = FREEDM riser loose tube gel-free

S = FREEDM LST gel-free ≤ 12

W = FREEDM plenum loose tube gel-free

#### 4 Select outer jacket

K = LSZH/riser double jacket

L = LSZH double jacket

V = LSZH double jacket, corrugated single armor

Z = LSZH single jacket

P = Indoor/outdoor plenum

F = Indoor/outdoor riser

#### **5** Select fiber placement

T = 12 fibers/buffer tube (standard)

6 = 6 fibers/buffer tube

#### **6** Select length markings

3 = Markings in meters

4 = Markings in feet (standard)

#### Defines tensile strength/ special jacket feature

1 = See specifications

#### Select performance option code

 $30 = 62.5 \,\mu\text{m}$  Multimode (OM1)

 $31 = 50 \mu m Multimode (OM2)$ 

 $80 = 50 \mu m Multimode (OM3)$ 

 $90 = 50 \mu m Multimode (OM4)$ 

91 =  $50 \mu m$  Multimode (OM4+)

01 = Single-mode (OS2)

#### 9 Select cable type

D = FREEDM loose tube gel-free cable

A = Loose tube gel-filled cable

C = Loose tube gel-filled cable

F = Loose tube gel-free cable, low-temperature

#### 10 Select special requirements

20 = No special requirements

A1 = Interlocking armor with riser-rated outer jacket

A3 = Interlocking armor with plenumrated outer jacket

2N = Tray-rated/industrial

2M = Mining and petrochemical

AN = Industrial cable with interlocking armor

AZ = LSZH with interlocking armor

FZ = Rodent-resistant



#### How to Build a Cable Part Number

#### FREEDM® One Indoor/Outdoor Tight-Buffered Cable

	<u>8</u> <u></u>				
1	2 3 4	5 6 7	8	9 10	

#### 1 Select fiber count

FREEDM° One

Plenum (2-24)

Riser (2-24)

FREEDM One with Interlocking Armor

Plenum (2-24) Riser (2-24)

FREEDM One Unitized

Plenum (72-144)

Riser (72-144)
FREEDM One Unitized with

Interlocking Armor

Plenum (72-144) Riser (72-144)

#### 2 Select fiber code

 $K = 62.5 \mu m Multimode (OM1)$ 

 $T = 50 \mu m Multimode (OM2/OM3/OM4)$ 

E = Single-mode (G.652.D) Corning® SMF-28e+®

Z = Single-mode (G.652.D/G.657.A1) Corning<sup>®</sup> SMF-28<sup>®</sup> Ultra bend-insensitive fiber

#### 3 Defines cable type

8 = FREEDM One cable

#### 4 Select outer jacket.

P = Indoor/outdoor plenum

F = Indoor/outdoor riser

#### 5 Defines fiber placement

3 = Standard for FREEDM One plenum and riser cables

6 = 6-fiber subunits for 36 and 48 fibers

T = 12-fiber subunits for 72 fibers

Y = 24-fiber subunits for 96 and 144 fibers

#### 6 Defines length markings

1 = Marking in feet (standard) ≤ 24, 36, and 48 fibers

3 = Marking in ft for 72, 96, and 144 fibers

#### 7 Defines tensile strength/ special jacket feature

1 = See specifications

#### 8 Select performance option code

 $30 = 62.5 \,\mu\text{m}$  Multimode (OM1)

 $31 = 50 \mu m Multimode (OM2)$ 

 $80 = 50 \mu m Multimode (OM3)$ 

 $90 = 50 \mu m Multimode (OM4)$ 

91 =  $50 \mu m Multimode (OM4+)$ 

31 = Single-mode (OS2)\*

(max. attenuation 0.65/0.65/0.05 dB/km)

#### 9 Defines cable type

- = FREEDM One cable

#### 10 Select special requirements

29 = No special requirements

A1 = Interlocking armor with riser-rated outer jacket

A3 = Interlocking armor with plenum-rated outer jacket

Note: This cable is available in 12 different jacket colors – blue, orange, green, brown, slate, white, red, black, yellow, violet, rose and aqua. The colored jacket allows for easy visual identification of the cables while still providing all of the required environmental protection of an indoor/outdoor cable jacket. Black is the standard jacket color using the part numbers shown here. Contact Customer Care at 1-800-743-2675 to order other color options.



#### How to Build a Ribbon Part Number

#### SST-Ribbon™ Gel-Free Cables SST-UltraRibbon™ Gel-Free Cables



#### 1 Select fiber count

**Note:** 024-216 is for the SST-Ribbon<sup>™</sup> cable and 288-864 is for the SST-UltraRibbon<sup>™</sup> cable type

024	144	432
048	216	576
072	288	720
096	360	864

#### 2 Defines fiber type

- E = Single-mode (OS2) Corning® SMF-28e+°
- Z = Single-mode (OS2) Corning® SMF-28® Ultra fiber

#### 3 Defines cable type

C= SST-Ribbon V= SST-UltraRibbon

#### 4 Select cable type

- 4 = All-dielectric
- 5 = Single-jacket, single-armored

#### **5** Defines fiber placement

1 = Standard for ribbon cables

#### **6** Defines length markings

- 4 = Markings in feet (standard)
- 3 = Markings in meters

#### 7 Defines tensile strength

1 = 2700 N/600 lb (standard)

# 8 Select performance option code

- 01 = Single-mode (OS2) (Max. attenuation 0.4/0.4/0.3 dB/km)
- 00 = Single-mode (OS2) (Max. attenuation 0.35/0.35/0.25 dB/km)

#### 9 Defines cable type

D = Gel-Free Cable

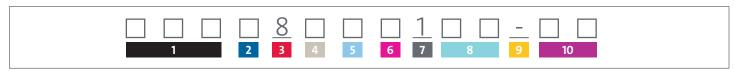
#### 10 Defines special requirements

53 = Standard jacket print plus SOC code



#### How to Build an Indoor Part Number

#### MIC® Indoor Tight-Buffered Cable



#### 1 Select fiber count

MIC°

Plenum (2-24) Riser (2-24)

MIC with Interlocking Armor

Plenum (2-24) Riser (2-24)

MIC DX

Plenum ONLY (6-24)

**MIC Unitized** 

Plenum (36-144) Riser (36-144)

MIC Unitized with Interlocking Armor

Plenum (36-144) Riser (36-144)

#### 2 Select fiber code

 $K = 62.5 \mu m Multimode (OM1)$ 

 $T = 50 \mu m Multimode (OM2/OM3/OM4)$ 

E = Single-mode (G.652.D) Corning® SMF-28e+®

Z = Single-mode (G.652.D/G.657.A1) Corning<sup>®</sup> SMF-28<sup>®</sup> Ultra bend-insensitive fiber

#### 3 Defines cable type

8 = Standard for MIC cable

#### 4 Select outer jacket

1 = Standard for riser

8 = Standard for plenum

#### **5** Select fiber code

3 = Standard ≤ 24 fibers

6 = 6 fibers per subunit (36 and 48 fibers)

T = 12 fibers per subunit (60 and 72 fibers)

Y = 24 fibers per subunit (96 and 144 fiber)

#### 6 Select length markings

2-24F

1 = Markings in feet (fiber counts ≤ 10)

3 = Markings in feet (fiber counts > 10)

36-144F

1 = Markings in feet for 36-48

3 = Marking in feet for 60, 72, 96, and 144 fibers

#### Defines tensile strength/ special jacket feature

1 = See specifications

#### 8 Select performance option code

 $30 = 62.5 \,\mu m \,Multimode (OM1)$ 

31 = 50 µm Multimode (OM2)

80 = 50 µm Multimode (OM3)

90 = 50 µm Multimode (OM4)

91 =  $50 \mu m$  Multimode (OM4+)

01 = Single-mode (OS2)

#### 9 Defines cable type

- = Standard for MIC cable

#### 10 Select special requirements

24 = Standard for MIC riser

29 = Standard for MIC plenum

A1 = Aluminum interlocking armor with riser-rated outer jacket

A3 = Aluminum interlocking armor with plenum-rated outer jacket

D3 = All-dielectric armor plenum



#### How to Build an ActiFi® Part Number

#### **ActiFi Flame Retardant Composite Cable**



#### 1 Select fiber count

#### 2 Select fiber type

U = Corning<sup>®</sup> ClearCurve<sup>®</sup> ZBL (OS2) Z = Corning<sup>®</sup> SMF-28<sup>®</sup> Ultra fiber (OS2)

#### **3** Select cable construction

 $4 = 900 \mu m \text{ tight-buffered fiber}$ 

6 = Single-fiber cable 2.0 mm

T = MIC<sup>®</sup> 250 2.0

D = 3.0 mm MIC 250

#### 4 Defines outer jacket

8 = Plenum indoor

F = Indoor/outdoor riser

# 5 Select number of copper conductors

2 = 2 conductors

4 = 4 conductors

6 = 6 conductors

M = 12 conductors

#### **6** Select unit of measure

1= Feet

2 = Meter

#### 7 Select cable construction

W = 3.0 mm MIC 250 2.0 with 12 AWG

X = 3.0 mm MIC 250 2.0 with 14 AWG

Y = MIC 250 2.0 with 16 AWG

V= MIC 250 2.0 with 18 AWG

Z = MIC 250 2.0 with 20 AWG

# 8 Select performance option code

01 = Single-mode (OS2) loose tube

31 = Single-mode (OS2) tight buffer

#### 9 Defines cable construction

M = Hybrid (composite) cable


#### 10 Select print code

20 = No special requirements, loose tube

29 = No special requirements, tight buffer

A3 = Interlocking armor with plenumrated outer jacket

A1 = Interlocking armor w/ riser-rated outer jacket



#### How to Build a Housing Part Number



#### 1 Select housing type

#### **Rack-mountable housing**

CCH = Closet connector housing

#### Wall-mountable housing

WCH = Wall-mountable connector housing

ICH = Industrial connector housing (NEMA 3S & IP64)

EDC = Environmental distribution housing (NEMA 4X & IP66)

#### 2 Select quantity

#### Rack-mountable housing number of rack units

01U = 1 rack unit 03U = 3 rack units 02U = 2 rack units 04U = 4 rack units

#### Wall-mountable housing number of panels

O1P = 2 panels O6P = 6 panels O4P = 4 panels 12P = 12 panels

#### How to Build a CCH Pigtailed Cassette Part Number



#### 1 Select fiber count\*

06 = 6 fibers 16 = 16 fibers 08 = 8 fibers 24 = 24 fibers

12 = 12 fibers

#### 2 Select adapter code<sup>†</sup>

(See Adapter/Connector Code Options table on page 30).

#### 3 Select fiber type

 $K = 62.5 \mu m$  Multimode (OM1)  $B = 50 \mu m$  Multimode (OM2)

 $Q = 50 \mu m Multimode (OM4)$ R = Single-mode (OS2)

 $T = 50 \mu m Multimode (OM3)$ 

#### 4 Select splicing type

E = Single-fiber splicing

J = Ribbon splicing (only for fiber counts of 12 or 24)



<sup>\*</sup>Available fiber count for desired adapter is available in table on page 30. †Shuttered LC only available in OS2/OM3/OM4.

#### How to Build a CCH Panel Part Number



#### 1 Select fiber count\*

 06 = 6 fibers
 36 = 36 fibers

 08 = 8 fibers
 72 = 72 fibers

 12 = 12 fibers
 96 = 96 fibers

 16 = 16 fibers
 E4 = 144 fibers

24 = 24 fibers

# CCH-CS-PST CCH Cassette Pass-Through Splicing Applications, 24F

#### 2 Select adapter code<sup>†</sup>

(See Adapter/Connector Code Options table on page 30).





<sup>\*</sup>Available fiber count for desired adapter is available in table on page 30. †Shuttered LC only available in OS2/OM3/OM4.

# Adapter/Connector Code Options

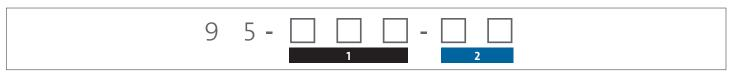
Adapter	Et a Tara			Fiber per		Available Fiber/Panel Counts							
Code	Fiber Type	Alignment	Housing	Adapter	6	8	12	16	24	36	72	96	144
Shuttered LO	Duplex												
AE	Single-mode UPC (OS2)	Ceramic	Composite	2			х		х	х			
AD	50 μm Multimode (OM1)	Ceramic	Composite	2			х		×				
LC Duplex													
A8	62.5 µm Multimode (OM1)	Ceramic	Composite	2	х	х	х	х	х				
D3	50 μm Multimode (OM2)	Ceramic	Composite	2	х	х	х	х	х				
E4	50 μm Multimode (OM3/OM4)	Ceramic	Composite	2	х	×	×	×	×				
A9	Single-mode UPC (OS2)	Ceramic	Composite	2	×	×	х	х	×				
В3	Single-mode APC (OS2)	Ceramic	Composite	2	х	×	х	х	×				
SC Duplex													
91	62.5 µm Multimode (OM1)	Metal	Composite	2	×	х	х						
G7	50 μm Multimode (OM2)	Ceramic	Composite	2	×	x	х						
E7	50 μm Multimode (OM3/OM4)	Ceramic	Composite	2	х	×	х						
59	Single-mode UPC (OS2)	Ceramic	Composite	2	х	×	х						
D9	Single-mode APC (OS2)	Ceramic	Composite	2	х	×	х						
sc				·									
56	62.5 µm Multimode (OM1)	Metal	Composite	1	х	х	х						
G6	50 μm Multimode (OM2)	Ceramic	Composite	1	х	х	х						
E6	50 μm Multimode (OM3/OM4)	Ceramic	Composite	1	х	х	х						
3C	Single-mode UPC (OS2)	Ceramic	Composite	1	х	х	х						
6C	Single-mode APC (OS2)	Ceramic	Composite	1	х	х	х						
ST° Compati	ble Connector			·			•						
5T	62.5 µm Multimode (OM1)	Ceramic	Metal	1	×	x	х		Т	Π		T	
G5	50 μm Multimode (OM2)	Ceramic	Metal	1	х	×	х						
H3	50 μm Multimode (OM3/OM4)	Ceramic	Metal	1	х	×	×						
6T	Single-mode UPC (OS2)	Ceramic	Metal	1	х	х	х						
FC		<u>'</u>		<u>'</u>									
11	Single-mode UPC (OS2)	Metal	Metal	1	×	×	×					1	
21	Single-mode APC (OS2)	Metal	Metal	1	×	×	x						
MTP° Conne	ctor			<u> </u>									
69	62.5 μm Multimode (OM1)	N/A	Composite	12						×	×	×	×
G3	50 μm Multimode (OM2)	N/A	Composite	12					1	×	×	X	x
E3	50 μm Multimode (OM3/OM4)	N/A	Composite	12					1	X	X	X	X
90	Single-mode UPC (OS2)	N/A	Composite	12						×	×	x	x

Fiber Type	Housing Color	Housing Color, MTP®
62.5 μm Multimode (OM1)	Beige	Black
50 μm Multimode (OM2)	Black	Black
50 μm Multimode (OM3/OM4)	Aqua	Aqua
Single-mode UPC (OS2)	Blue	Black
Single-mode APC (OS2)	Green	Black





#### How to Build a UniCam<sup>®</sup> Connector Part Number



#### 1 Fiber type

 $000 = 62.5 \,\mu\text{m}$   $050 = 50 \,\mu\text{m}$  $200 = 8.3 \,\mu\text{m}$  (OS2)

\*add -Z for Z pack (Qty 25)

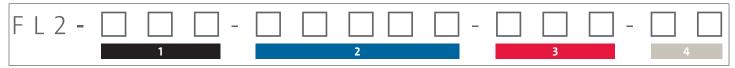
#### 2 Connector type\*

99 = LC 99-X = LC (OM3/OM4) 94 = LC APC 41 = SC

44 = SC APC 51 = ST° compatible 51-X = ST (OM3/OM4)

41-X = SC (OM3/OM4)

#### How to Build a FuseLite® 2 Splice-On Connector Part Number



#### 1 Select connector type

SC (MM), SCU or SCA (SM) LC (MM), LCU or LCA (SM) ST° (MM) or STU (SM)

#### **2** Select cable construction

900 μm = 900 2 mm = 2 MM (LC Only) 2/3 mm = 2-3 MM (SC or ST)

#### 3 Select select fiber type

OM1 OM4 SM

#### **4** Select number of connectors

06 = 6-pack of connectors25 = 25-pack or connectors





Security cameras across a parking area, blanket Wi-Fi throughout a campus, and access controls around a perimeter are just a few examples of technologies that test the 100-meter distance limitation of Category cable networks. These network limitations lead to maxed-out pathways, space constraints, and costly local power outlets. Enabling these seemingly simple devices often takes a network deployment that can be quite complex.



### Fiber to the Edge

Long-Reach Networking: Media Convert Solution



1. Closet Connector Housing CCH-04U

Four rack units, holds
12 CCH connector panels

- 2. Corning Intelligent Power CIP-16-56V or CIP-32-56V 16 or 32 channels, manageable,
  - 16 or 32 channels, manageal rack mountable
- 3. Media Converter 1LAN-FMC-10G

10G HPoE Media Converter, supports 90 W PoE++, up to 10G, DIN rail mountable cc Campus Cabling

4.ActiFi° Composite Cable 002ZTF-D1035M20

Motion Detector

ActiFi<sup>o</sup> Composite Cable, loose tube, outdoor, 2F, 2 Cu conductor, 16 AWG

MC Media Converter

5. Media Converter 1LAN-FMC-10G

10G HPoE Media Converter, supports 90 W PoE++, up to 10G, DIN rail mountable

NB: Outdoor CAT 6A patch cords will also be required.



Corning Optical Communications





Remote Monitoring Center

Camera





Security Camera



Corning<sup>®</sup> CleanAdvantage<sup>™</sup> Technology EDGE<sup>™</sup> Portfolio Overview

Transmission Performance/Insertion Loss

EDGE Solutions: OM3 50 µm Multimode Fiber

EDGE Solutions: OM4 50 µm Multimode Fiber EDGE Solutions: OS2 Single-Mode Fiber

EDGE8° Solutions: OM4 50 µm Multimode Fiber EDGE8 Solutions: OS2 Single-Mode Fiber To learn more, visit us at www.corning.com/data-center/worldwide/en/home.html





# Corning takes care of the cleaning process for you!

As a leader in optical fiber and connectivity, Corning understands the value of clean connectors. That's why we developed a new factory cleaning and sealing process, Corning<sup>®</sup> CleanAdvantage<sup>™</sup> technology, ensuring a pristine end face upon first use for all our EDGE<sup>™</sup> and EDGE8<sup>®</sup> solutions. So, go ahead and uncap that CleanAdvantage connector and connect with confidence.



# Save up to 17% install time

No need for cleaning or visual inspection before the first install.



# Save up to **95%** on consumables

No cleaning pens, cassettes, or wipes necessary.



# Minimizes debris transfer

Reduces the risk of debris transfer on the end face, minimizing signal degradation.



# **Standardized** offering

High density paired with high performance at no extra cost.

Learn more at www.corning.com/cleanadvantage



## A Solution for Every Data Center

Because every data center is unique, EDGE™ and EDGE8® solutions offer a family of modular, tip-to-tip connectivity options that are uniquely configurable. Our solutions include cabling, housings, modules, panels, and jumpers.

EDGE and EDGE8 offer faster, simpler installation, higher density, superior cable management, easier moves, adds, and changes (MAC), as well as more flexible migration paths than competing data center solutions. Each solution set supports a different approach to data center management. No matter what you need, there's a Corning solution that's ideal for your project.

Corning's EDGE Solutions	EDGE"	EDGE8°
Base	Base-12	Base-8
MTP® Multiples	12	8
1U Capacity (LC)	96 Fibers	96 Fibers
1U-SP Capacity (LC)	144 Fibers	144 Fibers
2U Capacity (LC)	288 Fibers	288 Fibers
4U Capacity (LC)	576 Fibers	576 Fibers
1U Capacity (MTP)	576 Fibers*	384 Fibers†
1U-SP Capacity (MTP)	864 Fibers*	576 Fibers†
2U Capacity (MTP)	1,728 Fibers*	1,152 Fibers†
4U Capacity (MTP)	3,456 Fibers*	2,304 Fibers†
Locking Option	Yes	Yes
Application	1G/10G MM 1G/10G/100G SM 40G/100G BiDi 40G/100G/400G SR4/MM <sup>‡</sup> 40G PLR4/SM <sup>‡</sup> 100G PSM4/SM <sup>‡</sup> 400G DR4/SM <sup>‡</sup>	1G/10G MM 1G/10G/100G SM 40G/100G BiDi 40G/100G/400G SR4/MM <sup>‡</sup> 40G PLR4/SM <sup>‡</sup> 100G PSM4/SM <sup>‡</sup> 400G DR4/SM <sup>‡</sup>

<sup>\*12-</sup>fiber MTP — 72-fiber panel

<sup>‡</sup> EDGE8 solutions is optimized for high-speed parallel transmission protocols



<sup>†8-</sup>fiber MTP — 32-fiber panel

# Transmission Performance/Insertion Loss

	OM3/OM4	OM5	OS2
Optical Fiber Type	50 μm Multimode	50 μm Multimode	Single-Mode
Wavelength (nm)	850	850	1310/1550
Maximum Attenuation (dB/km)	2.8	2.8	0.4/0.3
Minimum Effective Modal Bandwidth (MHz•km)	2000/4700	2000/4700	-/-

Maximum Insertion Loss (dB)	OM3/OM4	OM5	OS2
Connected Mated Pairs LC	0.15	0.15	0.25
MTP° Connector	0.35	0.35	0.75
EDGE™ Modules/Harnesses*	0.5	0.5	1.0
EDGE8® Modules/Harnesses	0.35	0.35	0.60

\*Note: EDGE products are also available in ULL.

Ethernet Data Rate	Nomenclature	Fiber Type	Maximum Link Length (m)
1G	1000BASE-SX	OM3	1000
10G	10GBASE-SR	OM3/OM4/OM5	300/400/400
40G	40GBASE-SR4	OM3/OM4/OM5	100/150*/150*
100G	100GBASE-SR10	OM3/OM4/OM5	100/150/150
100G	100GBASE-SR4	OM3/OM4/OM5	100/150/150

Fibre Channel Data Rate	Nomenclature	Fiber Type	Maximum Link Length (m)
4 Gb/s	400-M5E-SN-I 400-M5F-SN-I	OM3/OM4/OM5	380/400/400
8 Gb/s	800-M5E-SN-I 800-M5F-SN-I	OM3/OM4/OM5	150/190/190
16 Gb/s	1600-M5E-SN-I 1600-M5F-SN-I	OM3/OM4/OM5	100/125/125
32 Gb/s	3200-M5E-SN-S 3200-M5F-SN-I	OM3/OM4/OM5	70/100/100
128 Gb/s	128GFC-SW4	OM3/OM4/OM5	70*/100*/100*

<sup>\*</sup>Assumes connector-loss budget of 1 dB.

For more information about OM5 deployments, visit www.corning.com/wide-band-multimode



# EDGE<sup>™</sup> Solutions: OM4 (50 μm Multimode Fiber)

Non-Armored Plenum Trunks with Corning* CleanAdvantage", 33-in Leg Length, Non-Pinned MTP* PRO to Non-Pinned MTP PRO with Push- Pull Boot, Pulling Grip One Side			
Fiber Count	Catalog Part Number		
12	G757512QPNDDUxxxF		
24	G757524QPNDDUxxxF		
48	G757548QPNDDUxxxF		
72	G757572QPNDDUxxxF		
96	G757596QPNDDUxxxF		
144	G7575E4QPNDDUxxxF		
192	G7575K2QPNDDUxxxF		
288	G7575U8QPNDDUxxxF		
432	G7575AKQPNDDUxxxF		
576 G7575AZQPNDDUxxxF			

	ν	٦	1	1	=	ca	ı

- xxx = cable length of 005-999 ft.
- · 1-ft increments measured from furcation plug to furcation plug.
- · Lengths beyond 999 ft available.

Harnesses with CleanAdvantage – Pinned			
H937912QPH-1AxxxF	EDGE" MTP" to LC Staggered Harness, 12F, 50 µm multimode (OM4), MTP PRO with push-pull boot (pinned) to LC uniboot, type-A polarity, type 1 stagger, xxx ft		
H937912QPH-2AxxxF	EDGE MTP to LC Staggered Harness, 12F, 50 μm multimode (OM4), MTP PRO with push-pull boot (pinned) to LC uniboot, type-A polarity, type 2 stagger, xxx ft		
H937912QPH-3AxxxF	EDGE MTP to LC Staggered Harness, 12F, 50 μm multimode (OM4), MTP PRO with push-pull boot (pinned) to LC uniboot, type-A polarity, type 3 stagger, xxx ft		
H937912QPH-4AxxxF	EDGE MTP to LC Staggered Harness, 12F, 50 μm multimode (OM4), MTP PRO with push-pull boot (pinned) to LC uniboot, type-A polarity, type 4 stagger, xxx ft		
H937912QPH-5AxxxF	EDGE MTP to LC Staggered Harness, 12F, 50 μm multimode (OM4), MTP PRO with push-pull boot (pinned) to LC uniboot, type-A polarity, type 5 stagger, xxx ft		

	Harnesses with CleanAdvantage – Non-Pinned
H757912QPH-1BxxxF	EDGE MTP to LC Staggered Harness, 12F, 50 μm multimode (OM4), MTP PRO with push-pull boot (non-pinned) to LC uniboot, type-B polarity, type 1 stagger, xxx ft
H757912QPH-2BxxxF	EDGE MTP to LC Staggered Harness, 12F, 50 μm multimode (OM4), MTP PRO with push-pull boot (non-pinned) to LC uniboot, type-B polarity, type 2 stagger, xxx ft
H757912QPH-3BxxxF	EDGE MTP to LC Staggered Harness, 12F, 50 μm multimode (OM4), MTP PRO with push-pull boot (non-pinned) to LC uniboot, type-B polarity, type 3 stagger, xxx ft
H757912QPH-4BxxxF	EDGE MTP to LC Staggered Harness, 12F, 50 μm multimode (OM4), MTP PRO with push-pull boot (non-pinned) to LC uniboot, type-B polarity, type 4 stagger, xxx ft
H757912QPH-5BxxxF	EDGE MTP to LC Staggered Harness, 12F, 50 μm multimode (OM4), MTP PRO with push-pull boot (non-pinned) to LC uniboot, type-B polarity, type 5 stagger, xxx ft

• xxx = harness length up to 20 ft.

	Panels
EDGE-CP24-E3	24-Fiber MTP Adapter Panel
EDGE-CP48-E3	48-Fiber MTP Adapter Panel
EDGE-CP72-U3	72-Fiber MTP Adapter Panel

Modules with Clean Advantage			
ECM-UM12-05-93Q	12-Fiber LC Duplex to Pinned MTP		
ECM-UM12-05-93Q-ULL	Ultra-Low-Loss 12-Fiber LC Duplex to Pinned MTP (4 pack)		

	Tap Modules	-3
ETM-5A-Q	EDGE Tap Module, type-A (LC to LC), OM4, 50/50 split ratio (4 pack)	
ETM-5B-Q	EDGE Tap Module, type-B (MTP to LC), OM4, 50/50 split ratio (4 pack)	1/4
ETM-5C-Q	EDGE Tap Module, type-C (MTP to MTP), OM4, 50/50 split ratio (4 pack)	Here -
ETM-7A-Q	EDGE Tap Module, type-A (LC to LC), OM4, 70/30 split ratio (4 pack)	
ETM-7B-Q	EDGE Tap Module, type-B (MTP to LC), OM4, 70/30 split ratio (4 pack)	The state of the s
ETM-7C-Q	EDGE Tap Module, type-C (MTP to MTP), OM4, 70/30 split ratio (4 pack)	EDGE Tap Module



EDGE Module









<sup>•</sup> For stagger selection, reference applications engineering note AEN157.

Rack-Mountable Hardware		
EDGE-01U EDGE" HD Housing, 1U, holds eight modules or panels		
EDGE-01U-SP EDGE HD Housing, 1U, holds 12 modules or panels		
EDGE-02U EDGE HD Housing, 2U, holds 24 modules or panels		
EDGE-04U EDGE HD Housing, 4U, holds 48 modules or panels		
Rack-Less Brackets		
	Rack-Less Brackets	
EDGE-BKT-WT-2RU	EDGE Housing Mounting Bracket for wire tray, 2U	
EDGE-BKT-WT-2RU		

OM4 Jumpers				
797902QD120001M	Reverse Polarity LC Uniboot Jumper, 1 m			
797902QD120002M	Reverse Polarity LC Uniboot Jumper, 2 m			
797902QD120003M	Reverse Polarity LC Uniboot Jumper, 3 m			
Jumper in a Box*				
7979-OM4-P70-01M	Reverse Polarity LC Uniboots, 1 m, Qty 70			
7979-OM4-P70-02M	Reverse Polarity LC Uniboots,			

2 m, Qty 70

3 m, Qty 70

Reverse Polarity LC Uniboots,

Note: Other lengths available for jumper in a box, ask SE/Customer Care

7979-OM4-P70-03M

Non-Pinned MTP PRO to Non-Pinned MTP PRO with Push-Pull Boot Jumpers and Corning CleanAdvantage		
J757512QE8-NAxxxF	Type-A Jumper, xxx ft	
J757512QE8-NBxxxF	Type-B Jumper, xxx ft	

Non-Pinned MTP PRO to Pinned MTP PRO with Push-Pull Boot Jumpers and CleanAdvantage		
J759312QE8-NAxxxF	Type-A Jumper, xxx ft	
J759312QE8-NBxxxF	Type-B Jumper, xxx ft	

Pinned MTP PRO to Pinned MTP PRO with Push-Pull Boot Jumpers and CleanAdvantage		
J939312QE8-NAxxxF	Type-A Jumper, xxx ft	
J939312QE8-NBxxxF	Type-B Jumper, xxx ft	

#### Notes

- xxx = jumper length.
- For parallel optics and port breakout applications' pinning and polarity, please reference applications engineering notes AEN151 and AEN152.

Additional -Products

Consumables		Test Equipment	
2104466-01	MTP <sup>®</sup> Connector and Adapter Cleaner	CHECKPOINT PRO BIF	CheckPoint Pro for bend-insensitive,
CLEANER-PORT-2.5	Single-Fiber Port Cleaner, SC	CHECKPOINT PRO BIF	multimode, and single-mode fibers
CLEANER-PORT-LC	Single-Fiber Port Cleaner, LC and keyed LC	VFL-350	Visual Fault Locator, 2.5-mm adapter

EDGE Housing Mounting Bracket for ladder rack, 4U

MTP PRO Products		
MTPPRO-TOOL	Field tool to perform pinning and polarity changes of MTP PRO connectors	
MTPPRO-PEX-MME-NOPINS	MTP PRO Pin Exchanger Kit, Multimode MTP Elite, 10 empty exchanger (without pins)	
MTPPRO-PEX-MME-PINS	MTP PRO Pin Exchanger Kit, Multimode MTP Elite, 10 loaded exchangers (with pins)	

## **EDGE Solutions Fiber Optic Link**

EDGE-BKT-LR-4RU

Switch	EDGE Jumper	EDGE Module	EDGE 4U Housing	EDGE Trunk	EDGE 2U Housing	EDGE MTP Adapter Panel	EDGE Harness	Switch
	-				B			

A

# EDGE™ Solutions: OS2 (Single-Mode Fiber)

Non-Armored Plenum Trunks with Corning* CleanAdvantage", 33-in Leg Length, Non-Pinned MTP* PRO to Non-Pinned MTP PRO with Push- Pull Boot, Pulling Grip One Side		
Fiber Count Catalog Part Number		
12 G909012GPNDDUxxxF		
24 G909024GPNDDUxxxF		
48 G909048GPNDDUxxxF		
72 G909072GPNDDUxxxF		
96	G909096GPNDDUxxxF	
144 G9090E4GPNDDUxxxF		
192 G9090K2GPNDDUxxxF		
288	G9090U8GPNDDUxxxF	
432	G9090AKGPNDDUxxxF	
576 G9090AZGPNDDUxxxF		

#### Notes

- xxx = cable length of 005-999 ft.
- 1-ft increments measured from furcation plug to furcation plug.
- Lengths beyond 999 ft available.

Harnesses with CleanAdvantage – Pinned		
H897812GPH-1AxxxF	EDGE" MTP" to LC Staggered Harness, 12F, single-mode (OS2), MTP PRO with push-pull boot (pinned) to LC uniboot, type-A polarity, type 1 stagger, xxx ft	
H897812GPH-2AxxxF	EDGE MTP to LC Staggered Harness, 12F, single-mode (OS2), MTP PRO with push-pull boot (pinned) to LC uniboot, type-A polarity, type 2 stagger, xxx ft	
H897812GPH-3AxxxF	EDGE MTP to LC Staggered Harness, 12F, single-mode (OS2), MTP PRO with push-pull boot (pinned) to LC uniboot, type-A polarity, type 3 stagger, xxx ft	
H897812GPH-4AxxxF	EDGE MTP to LC Staggered Harness, 12F, single-mode (OS2), MTP PRO with push-pull boot (pinned) to LC uniboot, type-A polarity, type 4 stagger, xxx ft	
H897812GPH-5AxxxF	EDGE MTP to LC Staggered Harness, 12F, single-mode (OS2), MTP PRO with push-pull boot (pinned) to LC uniboot, type-A polarity, type 5 stagger, xxx ft	

Harnesses with CleanAdvantage – Non-Pinned		
H907812GPH-1BxxxF EDGE MTP to LC Staggered Harness, 12F, single-mode (OS2), MTP PRO with push-pull boot (non-pinned to LC uniboot, type-B polarity, type 1 stagger, xxx ft		
H907812GPH-2BxxxF	EDGE MTP to LC Staggered Harness, 12F, single-mode (OS2), MTP PRO with push-pull boot (non-pinned) to LC uniboot, type-B polarity, type 2 stagger, xxx ft	
H907812GPH-3BxxxF	EDGE MTP to LC Staggered Harness, 12F, single-mode (OS2), MTP PRO with push-pull boot (non-pinned) to LC uniboot, type-B polarity, type 3 stagger, xxx ft	
H907812GPH-4BxxxF	EDGE MTP to LC Staggered Harness, 12F, single-mode (OS2), MTP PRO with push-pull boot (non-pinned) to LC uniboot, type-B polarity, type 4 stagger, xxx ft	
H907812GPH-5BxxxF	EDGE MTP to LC Staggered Harness, 12F, single-mode (OS2), MTP PRO with push-pull boot (non-pinned) to LC uniboot, type-B polarity, type 5 stagger, xxx ft	

#### Notes:

- For stagger selection, reference applications engineering note AEN157.
- xxx = harness length up to 20 ft.

Panels		
EDGE-CP24-90	24-Fiber MTP Adapter Panel	
EDGE-CP48-90	48-Fiber MTP Adapter Panel	
EDGE-CP72-U1	72-Fiber MTP Adapter Panel	

Modules with CleanAdvantage		
ECM-UM12-04-89G	12-Fiber LC UPC Duplex to Pinned MTP	
ECM-UM12-04-89G-ULL	Ultra-Low-Loss 12-Fiber LC UPC Duplex to Pinned MTP (4 pack)	

Tap Modules		
ETM-5A-G	EDGE Tap Module, type-A (LC to LC), OS2, 50/50 split ratio (4 pack)	
ETM-5B-G	EDGE Tap Module, type-B (MTP to LC), OS2, 50/50 split ratio (4 pack)	
ETM-5C-G	EDGE Tap Module, type-C (MTP to MTP), OS2, 50/50 split ratio (4 pack)	
ETM-7A-G	EDGE Tap Module, type-A (LC to LC), OS2, 70/30 split ratio (4 pack)	
ETM-7B-G	EDGE Tap Module, type-B (MTP to LC), OS2, 70/30 split ratio (4 pack)	
ETM-7C-G	EDGE Tap Module, type-C (MTP to MTP), OS2, 70/30 split ratio (4 pack)	





EDGE Tap Module



EDGE Module

# EDGE™ Solutions: OS2 (Single-Mode Fiber)

2
۵
Ξ
$\supset$
<u> </u>
Б
$\subseteq$
$\subseteq$
War
dwar
rdwar
dwar
Hardwar
lardwar
Hardwar
Hardwar

Rack-Mountable Hardware		
EDGE-01U	EDGE <sup>™</sup> HD Housing, 1U, holds eight modules or panels	
EDGE-01U-SP	EDGE HD Housing, 1U, holds 12 modules or panels	
EDGE-02U	EDGE HD Housing, 2U, holds 24 modules or panels	
EDGE-04U	EDGE HD Housing, 4U, holds 48 modules or panels	
Rack-Less Brackets		
	Rack-Less Brackets	
EDGE-BKT-WT-2RU	Rack-Less Brackets  EDGE Housing Mounting Bracket for wire tray, 2U	
EDGE-BKT-WT-2RU EDGE-BKT-WT-4RU		
	EDGE Housing Mounting Bracket for wire tray, 2U	

O323dillipel3				
787802GD120001M	Reverse Polarity LC Uniboot Jumper, 1 m			
787802GD120002M	Reverse Polarity LC Uniboot Jumper, 2 m			
787802GD120003M	Reverse Polarity LC Uniboot Jumper, 3 m			
<u> </u>				
Jumpe	rin a Box*			
11.	III a box			
7878-OS2-B70-01M	Reverse Polarity LC Uniboots, 1 m, Qty 70			
	Reverse Polarity			
7878-OS2-B70-01M	Reverse Polarity LC Uniboots, 1 m, Qty 70 Reverse Polarity			

OS2 Jumpers

Note: Other lengths available for jumper in a	box
ask SE/Customer Care	

Non-Pinned MTP® PRO to Non-Pinned MTP with Push-Pull Boot Jumpers and Corning® CleanAdvantage®					
J909012GE8-NAxxxF Type-A Jumper, xxx ft					
J909012GE8-NBxxxF	Type-B Jumper, xxx ft				
Non-Pinned MTP PRO to Pinned MTP PRO with Push-Pull Boot Jumpers and CleanAdvantage					
J908912GE8-NAxxxF	Type-A Jumper, xxx ft				
J908912GE8-NBxxxF	Type-B Jumper, xxx ft				
Pinned MTP PRO to Pinned MTP PRO with					

	o Pinned MTP PRO with pers and CleanAdvantage
J898912GE8-NAxxxF	Type-A Jumper, xxx ft
J898912GE8-NBxxxF	Type-B Jumper, xxx ft

#### Notes

- xxx = jumper length.
- For parallel optics and port breakout applications' pinning and polarity, please reference applications engineering notes AEN151 and AEN152.

# - Additional -Products

Consu	mables	Test Equipment		
2104466-01 MTP Connector and Adapter Cleaner		CUECKDOINT DDO DIE	CheckPoint Pro for bend-insensitive,	
CLEANER-PORT-2.5	Single-Fiber Port Cleaner, SC	CHECKPOINT PRO BIF	multimode, and single-mode fibers	
CLEANER-PORT-LC	Single-Fiber Port Cleaner, LC and keyed LC	VFL-350	Visual Fault Locator, 2.5-mm adapter	

	MTP PRO Products
MTPPRO-TOOL	Field tool to perform pinning and polarity changes of MTP PRO connectors
MTPPRO-PEX-SME-NOPINS	MTP PRO Pin Exchanger Kit, Single-Mode MTP Elite, empty (without pins)
MTPPRO-PEX-SME-PINS	MTP PRO Pin Exchanger Kit, Single-Mode MTP Elite, loaded (with pins)

# **EDGE Solutions Fiber Optic Link**

Switch	EDGE Jumper	EDGE Module	EDGE 4U Housing	EDGE Trunk	EDGE 2U Housing	EDGE MTP Adapter Panel	EDGE Harness	Switch
	3							



# EDGE8° Solutions: OM4 (50 μm Multimode Fiber)

Non-Armored Plenum Trunks with Corning* CleanAdvantage", 33-in Leg Length, Pinned MTP° PRO to Pinned MTP PRO with Push-Pull Boot, Pulling Grip One Side		
Fiber Count	Catalog Part Number	
8	GE5E508QPNDDUxxxF	
16	GE5E516QPNDDUxxxF	
24	GE5E524QPNDDUxxxF	
32	GE5E532QPNDDUxxxF	
48	GE5E548QPNDDUxxxF	
72	GE5E572QPNDDUxxxF	
96	GE5E596QPNDDUxxxF	
144	GE5E5E4QPNDDUxxxF	
192	GE5E5K2QPNDDUxxxF	
288	GE5E5U8QPNDDUxxxF	

- $xxx = cable\ length\ of\ 005-999\ ft.$
- 1-ft increments measured from furcation plug to furcation plug.
- · Lengths beyond 999 ft available.

Harnesses with CleanAdvantage – Pinned		
HE57908QPH-1BxxxF EDGE8* MTP* to LC Staggered Harness, 8F, 50 µm multimode (OM4), MTP PRO with push-pull boot (pinned) to LC uniboot, type-B polarity, type 1 stagger, xxx ft		
HE57908QPH-2BxxxF EDGE8 MTP to LC Staggered Harness, 8F, 50 µm multimode (OM4), MTP PRO with push-pull boot (p to LC uniboot, type-B polarity, type 2 stagger, xxx ft		
HE57908QPH-3BxxxF	EDGE8 MTP to LC Staggered Harness, 8F, 50 µm multimode (OM4), MTP PRO with push-pull boot (pinned) to LC uniboot, type-B polarity, type 3 stagger, xxx ft	
HE57908QPH-4BxxxF	EDGE8 MTP to LC Staggered Harness, 8F, 50 µm multimode (OM4), MTP PRO with push-pull boot (pinned) to LC uniboot, type-B polarity, type 4 stagger, xxx ft	
HE57908QPH-5BxxxF	EDGE8 MTP to LC Staggered Harness, 8F, 50 µm multimode (OM4), MTP PRO with push-pull boot (pinned) to LC uniboot, type-B polarity, type 5 stagger, xxx ft	

	Harnesses with CleanAdvantage – Non-Pinned		
	HE67908QPH-1AxxxF	EDGE8 MTP to LC Staggered Harness, 8F, 50 µm multimode (OM4), MTP PRO with push-pull boot (non-pinned) to LC uniboot, type-A polarity, type 1 stagger, xxx ft	
(non-pinned) to LC uniboot, type-A polarity, type 2 stagger, xxx ft    HE67908QPH-3AxxxF		EDGE8 MTP to LC Staggered Harness, 8F, 50 µm multimode (OM4), MTP PRO with push-pull boot (non-pinned) to LC uniboot, type-A polarity, type 2 stagger, xxx ft	
		EDGE8 MTP to LC Staggered Harness, 8F, 50 µm multimode (OM4), MTP PRO with push-pull boot (non-pinned) to LC uniboot, type-A polarity, type 3 stagger, xxx ft	
		EDGE8 MTP to LC Staggered Harness, 8F, 50 µm multimode (OM4), MTP PRO with push-pull boot (non-pinned) to LC uniboot, type-A polarity, type 4 stagger, xxx ft	
	HE67908QPH-5AxxxF	EDGE8 MTP to LC Staggered Harness, 8F, 50 µm multimode (OM4), MTP PRO with push-pull boot (non-pinned) to LC uniboot, type-A polarity, type 5 stagger, xxx ft	

#### Notes:

• xxx = harness length up to 20 ft.

	Panels
EDGE8-CP08-V3	8-Fiber MTP Adapter Panel
EDGE8-CP16-V3	16-Fiber MTP Adapter Panel
EDGE8-CP24-V3	24-Fiber MTP Adapter Panel
EDGE8-CP32-V3	32-Fiber MTP Adapter Panel

ECM8-UM08-05-E6Q-ULL	8-Fiber Ultra-Low-Loss LC Duplex to Non-Pinned MTP
Tap Modules	
ETM8-50A-Q	EDGE8 Tap Module, type-A (LC to LC), OM4, 50/50 split ratio
ETM8-50B-Q	EDGE8 Tap Module, type-B (MTP to LC), OM4, 50/50 split ratio
ETM8-50C-Q	EDGE8 Tap Module, type-C (MTP to MTP), OM4, 50/50 split ratio
ETM8-70A-Q-PREM	EDGE8 Tap Module, type-A (LC to LC), OM4, 70/30 split ratio
ETM8-70B-Q-PREM	EDGE8 Tap Module, type-B (MTP to LC), OM4, 70/30 split ratio
ETM8-70C-Q-PREM	EDGE8 Tap Module, type-C (MTP to MTP), OM4, 70/30 split ratio

Modules with CleanAdvantage

Port Breakout Module with CleanAdvantage	
ECM8-05E6-QE8B-xxxF	Non-Pinned MTP to LC Duplex, plenum, type-B, xxx ft

Note:  $xxx = cable\ length\ up\ to\ 75\ ft.$ 





EDGE8 4U Housing



 $<sup>\</sup>bullet \ \textit{For stagger selection, reference applications engineering note AEN 157.}$ 

# EDGE8° Solutions: OM4 (50 μm Multimode Fiber)

Rack-Mountable Hardware	
EDGE8-01U	EDGE8* HD Housing, 1U, holds 12 modules or panels
EDGE8-01U-SP	EDGE8 HD Housing, 1U, holds 18 modules or panels
EDGE8-02U	EDGE8 HD Housing, 2U, holds 36 modules or panels
EDGE8-04U	EDGE8 HD Housing, 4U, holds 72 modules or panels
EDGE8-01U-TRAY	EDGE8-01U Slot Tray Kit, labeled 01 to 02, Qty 12
EDGE8-01U-SP-TRAY	EDGE8-01U-SP Slot Tray Kit, labeled 01 to 03, Qty 12
EDGE8-02U-TRAY	EDGE8-02U Slot Tray Kit, labeled 01 to 06, Qty 12
EDGE8-04U-TRAY	EDGE8-04U Slot Tray Kit, labeled 01 to 12, Qty 12

		OM4 Jumpers
	797902QD120001M	Reverse Polarity LC Uniboot Jumper, 1 m
	797902QD120002M	Reverse Polarity LC Uniboot Jumper, 2 m
	797902QD120003M	Reverse Polarity LC Uniboot Jumper, 3 m
Jumper in a Box		
		Jumper in a Box
	7979-OM4-P70-01M	Jumper in a Box  Reverse Polarity LC Uniboots, 1 m, Qty 70
	7979-OM4-P70-01M 7979-OM4-P70-02M	

Consumables		
2104466-01	MTP® Connector and Adapter Cleaner	
CLEANER-PORT-2.5	Single-Fiber Port Cleaner, SC	
CLEANER-PORT-LC	Single-Fiber Port Cleaner, LC and keyed LC	

Test Equipment	
CHECKPOINT PRO BIF	CheckPoint Pro for bend- insensitive, multimode, and single-mode fibers
VFL-350	Visual Fault Locator, 2.5-mm adapter

Rack-Less Brackets	
EDGE-BKT-WT-2RU	EDGE <sup>™</sup> Housing Mounting Bracket for wire tray, 2U
EDGE-BKT-WT-4RU	EDGE Housing Mounting Bracket for wire tray, 4U
EDGE-BKT-LR-2RU	EDGE Housing Mounting Bracket for ladder rack, 2U
EDGE-BKT-LR-4RU	EDGE Housing Mounting Bracket for ladder rack, 4U

Note: Other lengths available for jumper in a box, ask SE/Customer Cal  Non-Pinned MTP* PRO to Non-Pinned MTP PRO with Push-Pull Boot Jumpers and Corning* CleanAdvantage*		
	JE6E608QE8-NAxxxF	Type-A Jumper, xxx ft
	JE6E608QE8-NBxxxF	Type-B Jumper, xxx ft
	Notes:	
	<ul> <li>xxx = jumper length.</li> <li>For parallel optics and port breakout applications' pinning and polarity, please reference applications</li> </ul>	

Reverse Polarity LC Uniboots, 3 m, Qty 70

MTP PRO Products			
MTPPRO-TOOL	Field tool to perform pinning and polarity changes of MTP PRO connectors		
MTPPRO-PEX- MME-NOPINS	MTP PRO Pin Exchanger Kit, Multimode MTP Elite, 10 empty exchanger (without pins)		
MTPPRO-PEX- MME-PINS	MTP PRO Pin Exchanger Kit, Multimode MTP Elite, 10 loaded exchangers (with pins)		

## **EDGE8 Solutions Fiber Optic Link**

Switch	EDGE8 Jumper	EDGE8 Module	EDGE8 4U Housing	EDGE8 Trunk	EDGE8 2U Housing	EDGE8 MTP Adapter Panel	EDGE8 Harness	Switch
	3-3-							

7979-OM4-P70-03M

engineering notes AEN156.



Hardware/Jumpers/Additional Products

# EDGE8° Solutions: OS2 (Single-Mode Fiber)

Non-Armored Plenum Trunks, with Corning <sup>®</sup> CleanAdvantage <sup>®</sup> 33-in Leg Length, Pinned MTP <sup>®</sup> PRO to Pinned MTP PRO with Push-Pull Boot, Pulling Grip One Side		
Fiber Count	Catalog Part Number	
08	GE7E708GPNDDUxxxF	
16	GE7E716GPNDDUxxxF	
24	GE7E724GPNDDUxxxF	
32	GE7E732GPNDDUxxxF	
48	GE7E748GPNDDUxxxF	
72	GE7E772GPNDDUxxxF	
96	GE7E796GPNDDUxxxF	
144	GE7E7E4GPNDDUxxxF	
192	GE7E7K2GPNDDUxxxF	
288	GE7E7U8GPNDDUxxxF	

- xxx = cable length of 005-999 ft.
- 1-ft increments measured from furcation plug to furcation plug.
- Lengths beyond 999 ft available.

Harnesses with CleanAdvantage – Pinned		
HE77808GPH-1BxxxF	EDGE8* MTP* to LC Staggered Harness, 8F, single-mode (OS2), MTP PRO with push-pull boot (pinned) to LC uniboot, type-B polarity, type 1 stagger, xxx ft	
HE77808GPH-2BxxxF	EDGE8 MTP to LC Staggered Harness, 8F, single-mode (OS2), MTP PRO with push-pull boot (pinned) to LC uniboot, type-B polarity, type 2 stagger, xxx ft	
HE77808GPH-3BxxxF	EDGE8 MTP to LC Staggered Harness, 8F, single-mode (OS2), MTP PRO with push-pull boot (pinned) to LC uniboot, type-B polarity, type 3 stagger, xxx ft	
HE77808GPH-4BxxxF	EDGE8 MTP to LC Staggered Harness, 8F, single-mode (OS2), MTP PRO with push-pull boot (pinned) to LC uniboot, type-B polarity, type 4 stagger, xxx ft	
HE77808GPH-5BxxxF	EDGE8 MTP to LC Staggered Harness, 8F, single-mode (OS2), MTP PRO with push-pull boot (pinned) to LC uniboot, type-B polarity, type 5 stagger, xxx ft	

	Harnesses with CleanAdvantage – Non-Pinned
HE87808GPH-1AxxxF	EDGE8 MTP to LC Staggered Harness, 8F, single-mode (OS2), MTP PRO with push-pull boot (non-pinned) to LC uniboot, type-A polarity, type 1 stagger, xxx ft
HE87808GPH-2AxxxF	EDGE8 MTP to LC Staggered Harness, 8F, single-mode (OS2), MTP PRO with push-pull boot (non-pinned) to LC uniboot, type-A polarity, type 2 stagger, xxx ft
HE87808GPH-3AxxxF	EDGE8 MTP to LC Staggered Harness, 8F, single-mode (OS2), MTP PRO with push-pull boot (non-pinned) to LC uniboot, type-A polarity, type 3 stagger, xxx ft
HE87808GPH-4AxxxF	EDGE8 MTP to LC Staggered Harness, 8F, single-mode (OS2), MTP PRO with push-pull boot (non-pinned) to LC uniboot, type-A polarity, type 4 stagger, xxx ft
HE87808GPH-5AxxxF	EDGE8 MTP to LC Staggered Harness, 8F, single-mode (OS2), MTP PRO with push-pull boot (non-pinned) to LC uniboot, type-A polarity, type 5 stagger, xxx ft

#### Notes:

• xxx = harness length up to 20 ft.

	Panels
EDGE8-CP08-V1	8-Fiber MTP Adapter Panel
EDGE8-CP16-V1	16-Fiber MTP Adapter Panel
EDGE8-CP24-V1	24-Fiber MTP Adapter Panel
EDGE8-CP32-V1	32-Fiber MTP Adapter Panel

Module with CleanAdvantage			
ECM8-UM08-04-E8G-ULL	12-Fiber Ultra-Low-Loss LC UPC Duplex to Non-Pinned MTP		

Tap Modules		
ETM8-50A-G	EDGE8 Tap Module, type-A (LC to LC), OS2, 50/50 split ratio	
ETM8-50B-G	EDGE8 Tap Module, type-B (MTP to LC), OS2, 50/50 split ratio	
ETM8-50C-G	EDGE8 Tap Module, type-C (MTP to MTP), OS2, 50/50 split ratio	
ETM8-70A-G	EDGE8 Tap Module, type-A (LC to LC), OS2, 70/30 split ratio	
ETM8-70B-G	EDGE8 Tap Module, type-B (MTP to LC), OS2, 70/30 split ratio	
ETM8-70C-G	EDGE8 Tap Module, type-C, (MTP to MTP), OS2, 70/30 split ratio	

	Port Breakout Module with CleanAdvantage
ECM8-04E8-GE8B-xxxF	Non-Pinned MTP to LC Duplex, plenum, type-B, xxx ft

Note: xxx = cable length up to 75 ft.





**EDGE8 Housings** 



 $<sup>\</sup>bullet \ \textit{For stagger selection, reference applications engineering note AEN 157.}$ 

# EDGE8° Solutions: OS2 (Single-Mode Fiber)

	Rack-Mountable Hardware
EDGE8-01U	EDGE8* HD Housing, 1U, holds 12 modules or panels
EDGE8-01U-SP	EDGE8 HD Housing, 1U, holds 18 modules or panels
EDGE8-02U	EDGE8 HD Housing, 2U, holds 36 modules or panels
EDGE8-04U	EDGE8 HD Housing, 4U, holds 72 modules or panels
EDGE8-01U-TRAY	EDGE8-01U Slot Tray Kit, labeled 01 to 02, Qty 12
EDGE8-01U-SP-TRAY	EDGE8-01U-SP Slot Tray Kit, labeled 01 to 03, Qty 12
EDGE8-02U-TRAY	EDGE8-02U Slot Tray Kit, labeled 01 to 06, Qty 12
EDGE8-04U-TRAY	EDGE8-04U Slot Tray Kit, labeled 01 to 12, Qty 12

Rack-Less Brackets		
EDGE-BKT-WT-2RU	EDGE <sup>™</sup> Housing Mounting Bracket for wire tray, 2U	
EDGE-BKT-WT-4RU	EDGE Housing Mounting Bracket for wire tray, 4U	
EDGE-BKT-LR-2RU	EDGE Housing Mounting Bracket for ladder rack, 2U	
EDGE-BKT-LR-4RU	EDGE Housing Mounting Bracket for ladder rack, 4U	



EDGE8 MTP Pro Jumper

Hardware/Jumpers/Additional Products



OS2 Jumpers				
787802GD120001M	Reverse Polarity LC Uniboot Jumper, 1 m			
787802GD120002M	Reverse Polarity LC Uniboot Jumper, 2 m			
787802GD120003M	Reverse Polarity LC Uniboot Jumper, 3 m			
I and the Ba				

787802GD120003W	Jumper, 3 m			
Jumper in a Box				
7878-OS2-P70-01M	Reverse Polarity LC Uniboots, 1 m, Qty 70			
7878-OS2-P70-02M	Reverse Polarity LC Uniboots, 2 m, Qty 70			
7878-OS2-P70-03M	Reverse Polarity LC Uniboots, 3 m, Qty 70			

Note: Other lengths available for jumper in a box, ask SE/Customer Care.

MTP PRO with Push-Pull Boot Jumpers and Corning® CleanAdvantage®			
JE8E808GE8-NAxxxF	Type-A Jumper, xxx ft		
JE8E808GE8-NBxxxF	Type-B Jumper, xxx ft		

#### Notes:

- xxx = jumper length.
- For parallel optics and port breakout applications' pinning and polarity, please reference applications engineering notes AEN156.

Consumables			
2104466-01	MTP® Connector and Adapter Cleaner		
CLEANER-PORT-2.5	Single-Fiber Port Cleaner, SC		
CLEANER-PORT-LC	Single-Fiber Port Cleaner, LC and keyed LC		

Test Equipment		
CHECKPOINT PRO BIF	CheckPoint Pro for bend-insensitive, multimode, and single-mode fibers	
VFL-350	Visual Fault Locator, 2.5-mm adapter	

MTP PRO Products			
MTPPRO-TOOL	Field tool to perform pinning and polarity changes of MTP PRO connectors		
MTPPRO-PEX-SME- NOPINS	MTP PRO Pin Exchanger Kit, Single-Mode MTP Elite, 10 empty exchangers (without pins)		
MTPPRO-PEX-SME- PINS	MTP PRO Pin Exchanger Kit, Single-Mode MTP Elite, 10 loaded exchangers (with pins)		

# **EDGE8 Solutions Fiber Optic Link**

Switch	EDGE8 Jumper	EDGE8 Module	EDGE8 4U Housing	EDGE8 Trunk	EDGE8 2U Housing	EDGE8 MTP Adapter Panel	EDGE8 Harness	Switch
	3 ,							

Corning Optical Communications





# **Everon® Network Solutions**

## **Cellular Technology**

Corning® Everon® Network Solutions offer a wide range of in-building cellular solutions that include modular LTE and 5G small cell and distributed antenna systems (DAS) that support C-band. These solutions come with a small equipment footprint, have a low impact in power consumption and space requirements, and easily expand to support added carriers and bands. Differentiated management software provides end-to-end remote monitoring and enhanced system performance and serviceability, with advanced features that simplify wireless network set up, commissioning, and management.



#### Distributed Antenna Systems (DAS)

The Corning® Everon® family of distributed antenna systems offers flawless performance, limitless capacity, and incredible speed providing flexibility to organizations in real estate, hospitality, transportation, higher education and sports and entertainment.

#### Everon 6000 Distributed Antenna System

The Everon 6000 Distributed Antenna System is an advanced in-building wireless solution for medium to large venues. It is designed to support multi-band, including CBRS and C-band, multi-technology, and multiple operator networks over a single fiber-based infrastructure. The equipment room is comprised of three headend components that are space saving and easy to install, simplifying your closet space. A mix of low-power and medium-power digital remote units are configured to meet the needs of any project covering both indoor and outdoor areas.

#### Everon 6200 Distributed Antenna System

The Everon 6200 Distributed Antenna System is a space-saving, all-digital solution supporting multi-operator signal distribution with fewer remotes and a simpler architecture. A streamlined equipment room can support a mix of remotes, ensuring connectivity to every corner of your facility. Adding C-band to an existing DAS system allows you to bring the improved connectivity of 5G to your network, helping you to better allocate resources for long-term success, manage the pace of technological advancements, and exceed your customers' expectations.

#### Everon Small Cell – Radio Access Network

Everon solutions include the world's first scalable indoor small cell system, SpiderCloud®. One system, comprised of one services node, can manage up to 125 dual-carrier LTE radio nodes, providing reliable coverage and capacity for sites up to 1 million square feet. Our small cell network architecture enables mobile operators to deliver reliable mobile services to enterprises and venues. Corning's 5G small cell nodes offer a smooth path to adding 5G to the thousands of LTE Enterprise Radio Access Network (E-RAN) systems available today.

Small cells are low-powered radio access nodes used in densely populated urban areas to increase range and capacity for the next evolution of cellular standards. The indoor advantages of a small cell node networks include improved coverage, very small footprint, lower cost and higher flexibility than picocells or distributed antenna systems.

To learn more about our cellular solutions, visit www.corning.com/das





See the Light® Fiber Optic Training
Member Programs
Authorized Distributors
Technology Alliances
Technical Support
Resources









You know your network — and the importance of its reliability — better than anyone. That's why we offer tailored support and resources to help you get the job done right the first time, every time. From design to deployment (and everything in between), you can count on Corning to expand your expertise and cost-effectively transform your network.

Check out our programs page for more information. www.corning.com/loyalty-programs



# See the Light® Fiber Optic Training

So you can be successful in this time of rapid network transformation, we offer an array of training opportunities on the latest applications and products. For the most up-to-date industry knowledge – whether training in-person or at your desk – we have you covered. Visit www.corning.com/opcomm/stl for a full list of our training offerings.

#### Webinar Offerings

Stay current with the See the Light\* webinars that focus on specific topics impacting networks today. Participate in these live webinars to connect in real-time with Corning experts or catch up on the webinar recordings at your convenience.

To find the full list of available webinars, visit:

www.corning.com/opcomm/webinars

#### Instructor-Led Trainings and Seminars

If it's classroom training that you feel is most valuable, our instructor-led courses are for you. We cover product and solution introductions, in-depth installation training, and trainings focused on designing networks and specifying products. These hands-on training sessions are led by field instructors and experts who understand industry professionals' needs.

Learn more about our seminars visit:

www.corning.com/opcomm/seminars.

To learn more about our Install and Design training courses visit: www.corning.com/opcomm/designandinstall

Click here to learn more about our Broadband Technician course

#### Online Learning

We understand that classroom training is not always an option. Learning opportunities are available when and where you need them through See the Light\* Learning Central, our on-demand learning platform. To gain access to See the Light Learning Central, email stlinfo@corning.com.

#### **Industry-Approved Courses**

Many of our courses and webinars have been approved by industry organizations, making it easy for you to continue your education while earning accreditations.

For more information or to sign up to receive email updates on training visit: www.corning.com/opcomm/stl

If you have any questions, email us at stlinfo@corning.com.















## Elite Advantage Program

The Elite Advantage program provides architects, consultants, and engineers with the tools, training, and resources for their evolving businesses' needs. Members have direct access to Corning's experts for design/technical support and access to our network of experienced integrators, installers, and distributors. Be Informed. Be Connected. Be Elite. eliteadvan@corning.com • www.corning.com/eap

#### **Network of Preferred Installers**

The Network of Preferred Installers (NPI) connects network operators with local fiber optic installers meeting Corning's quality and training requirements. We are so confident that our preferred installers are the best in the industry—we will repair or replace defective products free of charge for up to 25 years after installation with our extended warranty on LAN solutions. npi@corning.com • www.corning.com/npi

#### Everon® Solutions Network

Everon° Solutions Network (ESN), formerly Wireless Integrator Network (WIN) program, was relaunched with our partners in mind to address challenges they face daily, extend their technical and professional networks and add enhanced benefits with their membership. We created ESN to provide Integrators with the best possible tools, education, and resources to design, install and commission our In-Building Networks solutions. www.corning.com/opcomm/win

## MTDC Complete Connections Program

As enterprises consider moving their critical infrastructure into multitenant data center (MTDC) facilities, they face a dizzying array of choices. The Corning MTDC Complete Connections Program can make it easier by bringing together an ecosystem of trusted partners who both operate MTDC facilities and provide systems integration services within MTDC sites. Whether you're worried about moving your data center offsite, or you're looking to provide a higher level of service and peace of mind to your clients, we can help. Completely. www.corning.com/mtdc-complete-connections





We understand that pay-as-you-grow LAN, data center infrastructures, or fiber-to-the-edge deployments depend on modular products delivered fast. Thankfully, we've nurtured long-term relationships with authorized distributors who stock our products and further support the growing needs of our businesses' ecosystems, including training, customer needs assessments, project planning, design, and logistics. We consider our distributors a true force multiplier, a major contributor to our day-to-day and project business growth.





www.accu-tech.com

www.graybar.com





# Technology Alliances

Corning is committed to redefining innovation in local area networks and data centers. This never-ending drive to solve your toughest challenges ensures that we work closely with technology allies to develop leading solutions for today and beyond.

#### Chatsworth Products, Inc.

Chatsworth Products, Inc. (CPI) focuses on addressing today's critical IT infrastructure needs with products and services that protect its customers' ever-growing investments. With Corning, CPI is uniquely prepared to respond to global availability requirements and rapid product customization, providing a competitive advantage. CPI's unequaled customer service and technical support, as well as its global network of industry-leading distributors enables product delivery and services designed to meet customer needs.

Headquartered in the United States, CPI operates global offices within the United States, Mexico, Canada, China, and the United Kingdom.

For more information, visit www.chatsworth.com

#### Fluke Networks

Corning and Fluke Networks work together to enhance enterprise fiber optic networks' performance and reliability, developing solutions for tomorrow's data center technologies today. Fluke Networks provides tools and support to help network installers and maintainers maximize the performance of their Corning networks while minimizing downtime. Fluke Networks solutions can certify the installation of Corning systems and troubleshoot problems that can result from improper installation, contamination, or misuse.

Based in Everett, Washington, Fluke Networks distributes products in more than 50 countries.

For more information, visit www.flukenetworks.com



# Technical Support

Your customers and users expect reliable connectivity, and we know it takes more than products to deliver on those expectations. From us, you can expect collaborative global support for your network today to prepare it for emerging applications and services.

Connect with our network professionals at any phase of your project to take advantage of their training, experience, and equipment for a cost-effective, high-quality result. Our experts offer design and training services, technical assistance, and customer support resources.

You may be entering new territory – installing fiber in the horizontal or deploying a converged, all-optical infrastructure – but your application is something we've done before. And if it's a data center you're supporting, let's talk about how we can find more value in your given footprint.





# WE CAN HELP.

www.corning.com/professional-services





## **Engineering Support Services**

The following is a list of the support services we offer through our in-house Engineering Services team:

IT-Managed Services If you are looking for IT support while operating your telecommunications network, we have the expertise and experience to help. We understand the unique challenges, including security requirements, your network must address, and we can help define and implement your IT offering.

Engineer, Furnish & Install (EF&I) For an integrated approach, we offer EF&I services for both inside and outside plant installations. We can manage every aspect of your deployment, from network design and product selection; to supply chain, procurement, and inventory management; through product installation and termination.

#### Installation Support Need On-Site Technical Assistance?

We have a team ready to help you! Our expert engineers and technicians use state-of-the-art Corning Optical Communications equipment and field-proven procedures to ensure the highest quality installation possible.

## **Design Services**

Corning's system design services include an experienced proposal engineer visiting your site to discuss communication requirements and to inspect the available optical fiber cable routes. Our engineers are well versed on industry standard requirements for voice, data, and video communications. Couple this with our knowledge of networking requirements and installation experience, the system design will be superior and cost-effective.

Our formal response to the customer includes recommendations on optical cables, hardware, and connectivity, physical cable routing, potential installation trouble spots, as well as splicing, termination, and testing needs.

For all your engineering services needs, please reach out to our team!

#### Contact info

800-743-2673

www.corning.com/professional-services ccsamericas@corning.com



# Support and Resources

## Support

Technical Support and Engineering Services 800-743-2673 www.corning.com/professionalservices ccsamericas@corning.com

Quote Request 800-743-2675 (United States and Canada) +1-828-901-5000 (International)

For day to day quotes contact ccsamericas@corning.com

For formal quotes contact DDDSTNAFTA@corning.com

Customer Care 800-743-2675 (United States and Canada) +1-828-901-5000 (International) ccsamericas@corning.com

#### Resources

Bill-of-Materials Tool www.opcomm.corning.com/ 1-ENBOMTOOL.html

Order Tracker <a href="https://ordertracker.corning.com">https://ordertracker.corning.com</a>

Training and Webinars www.corning.com/opcomm/training

Product Drawings Selection Tool www.opcomm.corning.com/CorningDrawingDatabase.html

Installation and Promotional Videos www.corning.com/opcomm/videos

YouTube Channel www.youtube.com/user/corningcablesystems

Technical Library www.corning.com/resource-library

Corning CSI Division 27 Specifications www.corning.com/division27specs

Spanish-Language Programs and Resources www.corning.com/opcomm/pge.aspx





# Let's Connect!

**Customer Care** 

800-743-2675 (United States and Canada) +1-828-901-5000 (International) ccsamericas@corning.com

Headquarters

4200 Corning Place | Charlotte, NC 28216 800-743-2675 | www.corning.com/opcomm Technical Support

800-743-2673

www.corning.com/professional-services Contact ccsamericas@corning.com

Quote Requests

800-743-2675 (United States and Canada) +1-828-901-5000 (International)

For day-to-day quotes contact ccsamericas@corning.com

For formal quotes contact DDDSTNAFTA@corning.com

# Register for updates



Corning Optical
Communications
#EvolveYourNetwork



Corning Optical
Communications
@CorningOpComm

Corning Representative:	Distribution Representative:
Phone Number:	Phone Number:
Email:	Email:

Corning Optical Communications • 4200 Corning Place • Charlotte, NC 28216 800-743-2675 • FAX: 828-325-5060 • International: +1-828-901-5000 • www.corning.com/opcomm

Corning Optical Communications reserves the right to improve, enhance, and modify the features and specifications of Corning Optical Communications products without prior notification. A complete listing of the trademarks of Corning Optical Communications is available at www.corning.com/opcomm/trademarks. All other trademarks are the properties of their respective owners. Corning Optical Communications is ISO 9001 certified. © 2021, 2024 Corning Optical Communications. All rights reserved. LAN-1273-AEN / March 2024

